# FY 2024 General Fund Analysis and Treasurer's Monthly Reports February 20, 2024



# For the Month Ending January 31, 2024

Prepared by: Karen Ervin Treasurer/CFO

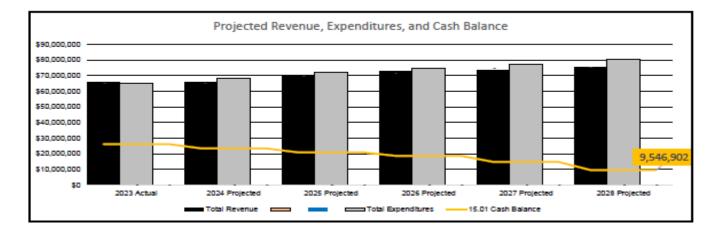
# **SECTION I**

Five Year Forecast (November 30, 2023) General Fund Variance Analysis: Cash, Revenue, & Expenditure



# Five-Year Forecast (FY 2024 - FY 2028)

#### LEBANON CITY SCHOOL DISTRICT - WARREN COUNTY



#### November, 2023

Forecast Summary

Lebanon City School District

Note: Cash balance (Line 7.020) plus any existing levy modeled as renewed or new during the forecast.

Financial Forecast	Fiscal Year				
	2024	2025	2026	2027	2028
Beginning Balance (Line 7.010) Plus Renewal/New Levies Modeled	26,220,438	23,471,690	20,897,114	18,653,264	14,841,048
+ Revenue	65,696,524	69,376,693	72,657,187	73,496,827	75,000,876
+ Proposed Renew/Replacement Levies	-	-	-	-	-
+ Proposed New Levies	-	-	-	-	-
- Expenditures	(68,445,273)	(71,951,268)	(74,901,037)	(77,309,042)	(80,295,023)
= Revenue Surplus or Deficit	(2,748,749)	(2,574,575)	(2,243,851)	(3,812,215)	(5,294,146)
Line 7.020 Ending Balance with renewal/new levies	23,471,690	20,897,114	18,653,264	14,841,048	9,546,902

Analysis Without Renewal Levies Included:					
Revenue Surplus or Deficit w/o Levies	(2,748,749)	(2,574,575)	(2,243,851)	(3,812,215)	(5,294,146)
Ending Balance w/o Levies	23,471,690	20,897,114	18,653,264	14,841,048	9,546,902

In FY 2024 a revenue shortfall is expected. This means that expenditures are expected to be greater than revenue by \$2,748,749 in FY 2024. By the last year of the forecast, FY 2028, the district is expected to have a revenue shortfall where expenditures are projected to be greater than revenue by \$5,294,146. The district would need to cut its FY 2028 projected expenses by 6.59% in order to balance its budget without additional revenue.

The district's cash balance is positive at year-end in FY 2024 and is projected to worsen by FY 2028. A worsening cash balance can erode the district's financial stability over time.

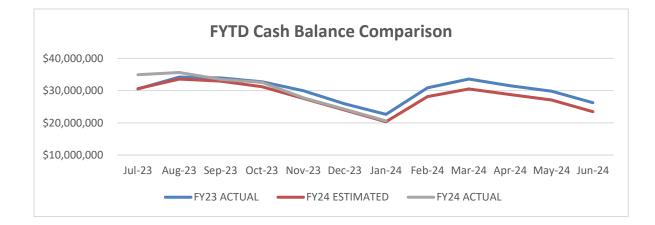
Ohio adopted the Fair School Funding Plan (FSFP) in FY 2022. The plan was continued with increasing phase-in of the formula results. In FY 2024 the per pupil base cost caclulations were updated from FY 2018 cost data to FY 2022. For Lebanon City School District the calculated Base Cost total is \$40,509,356 in FY 2024. The state's share of the calculated Base Cost total is \$10,622,476 or \$2,171 per pupil.

# COMPARISON OF CASH BALANCES January 31, 2024

Actual Cash Balance		\$20,593,304
Estimated Cash Balance		\$20,337,694
Variance From Estimate	OVER	\$255,610
Percent Variance From Estimate	OVER	1.26%
Previous Year Cash Balance		\$22,633,683
Current Encumbrances		\$2,601,977
Current Unencumbered Cash Balance		\$17,991,327
Current Days of Operating Cash (based on Une	encumbered Cash Balance)	95.94
Estimated Fiscal Year End Days of Operating C	Cash	125.17
Minimum General Fund Cash Balance Thresho	ld per Fiscal Policy	36.50
Future Goal for General Fund Cash Balance pe	r Fiscal Policy	120.00

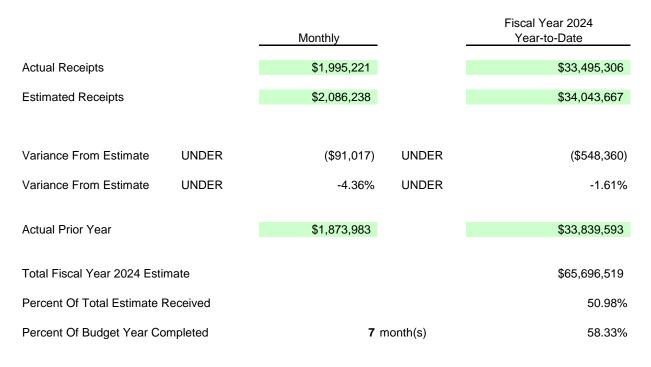
**DESCRIPTION:** General Fund cash balance as projected on 5-year financial forecast. Actual cash balance to determine number of days of operating cash.

**COMMENTS:** Cash balance is trending in line with the forecast.



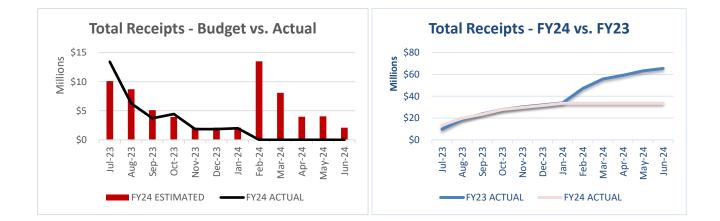
# COMPARISON OF TOTAL RECEIPTS

January 31, 2024



DESCRIPTION: This category consists of all General Fund revenues contained within this report.

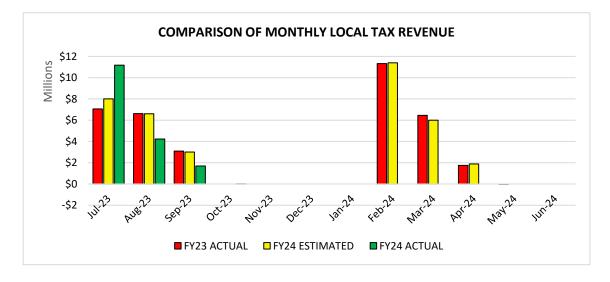
**COMMENTS:** Total receipts are trending in line with the forecast.



## COMPARISON OF LOCAL TAXES January 31, 2024

		Monthly			Fiscal Year 2024 Year-to-Date
Actual Tax Receipts			\$0		\$17,097,646
Estimated Tax Receipts			\$0		\$17,600,000
Variance From Estimate	OVER		\$0	UNDER	(\$502,354)
Variance From Estimate	OVER	#DIV/0!		UNDER	-2.85%
Actual Prior Year			\$0		\$16,771,403
Total Fiscal Year 2024 Estin	nate				\$36,876,051
Percent Of Total Estimate R	eceived				46.37%
Percent Of Budget Year Cor	mpleted		<b>7</b> m	nonth(s)	58.33%

- **DESCRIPTION:** This category consists of real and personal property taxes. Real property taxes are received in September and April with advances being available the two months prior to settlement. Personal Property taxes are received in October and June.
- **COMMENTS:** Total receipts are trending in line with the forecast. We expect to start receiving property tax payments in February.

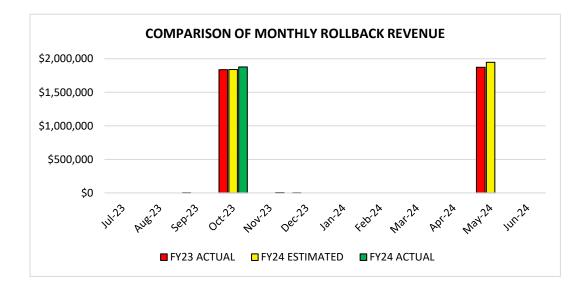


# COMPARISON OF STATE ROLLBACK January 31, 2024

		Monthly			Fiscal Year 2024 Year-to-Date
Actual State Receipts			\$0		\$1,882,716
Estimated State Receipts			\$0		\$1,840,000
Variance From Estimate	OVER		\$0	OVER	\$42,716
Variance From Estimate	OVER	#DIV/0!		OVER	2.32%
Actual Prior Year			\$0		\$1,843,324
			ΨŬ		φ1,010,021
Total Fiscal Year 2024 Estimate					\$3,785,612
Percent Of Total Estimate Received					49.73%
Percent Of Budget Year Completed			<b>7</b> I	month(s)	58.33%

**DESCRIPTION:** This category consists of homestead/rollback and \$10,000 exemptions received once for the \$10,000 exemption. Rollback is paid by the State of Ohio around November and May.

**COMMENTS:** Total receipts are trending in line with the forecast.

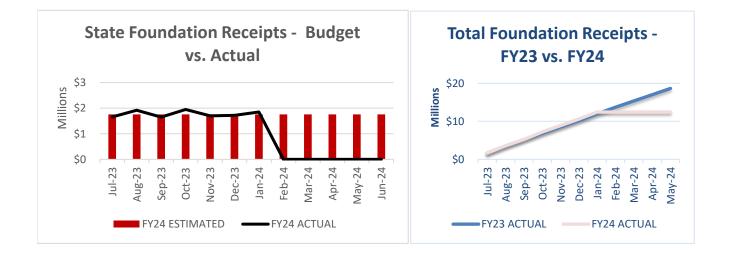


#### COMPARISON OF STATE FOUNDATION January 31, 2024

		Monthly		Fiscal Year 2024 Year-to-Date
Actual State Receipts		\$1,850,316		\$12,447,534
Estimated State Receipts		\$1,754,389		\$12,280,723
Variance From Estimate	OVER	\$95,927	OVER	\$166,811
Variance From Estimate	OVER	5.47%	OVER	1.36%
Actual Drive Veen		¢4,000,004		¢10,000,404
Actual Prior Year		\$1,823,201		\$12,002,194
Total Fiscal Year 2024 Estimat	e			\$21,052,667
Percent Of Total Estimate Rec	eived			59.13%
Percent Of Budget Year Comp	leted	<b>7</b> m	nonth(s)	58.33%

**DESCRIPTION:** This category consists of unrestricted and restricted state aid.

**COMMENTS:** Total receipts are trending in line with the forecast.

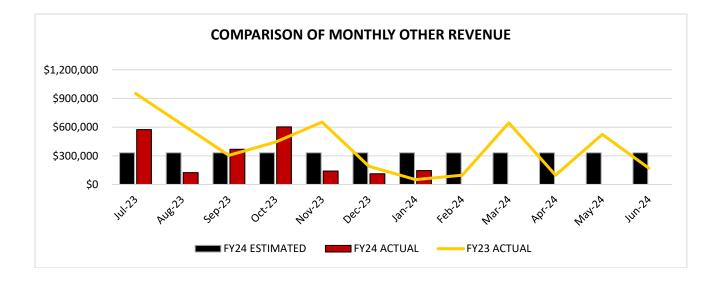


## COMPARISON OF OTHER REVENUES January 31, 2024

		Monthly		Fiscal Year 2024 Year-to-Date
Actual Other Receipts		\$144,905		\$2,067,410
Estimated Other Receipts		\$331,849		\$2,322,944
Variance From Estimate	UNDER	(\$186,944)	UNDER	(\$255,534)
Variance From Estimate	UNDER	-56.33%	UNDER	-11.00%
Actual Drive Veer		¢50.700		¢0.000.074
Actual Prior Year		\$50,783		\$3,222,671
Total Fiscal Year 2024 Estimate				\$3,982,189
Percent Of Total Estimate Received				51.92%
Percent Of Budget Year Completed		7 month(s)		58.33%

**DESCRIPTION:** This category consists of advances-in, transfers-in, notes received, other state sources, tuition, rent, sale of assets, and other miscellaneous revenues.

**COMMENTS:** Total receipts are trending less than the forecast. We will need to monitor this account to determine if this is related to standard fluctuation or if we need to update the forecast.

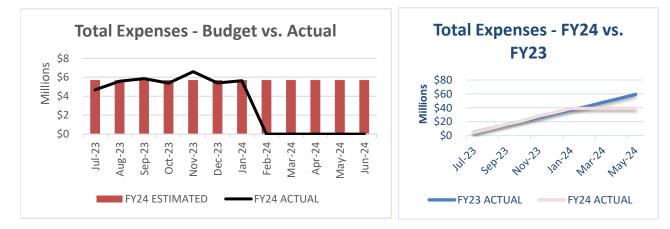


#### COMPARISON OF TOTAL EXPENDITURES January 31, 2024

		Monthly		Fiscal Year 2024 Year-to-Date
Actual Expenditures		\$5,634,956		\$39,122,440
Estimated Expenditures		\$5,703,773		\$39,926,411
Variance From Estimate	UNDER	(\$68,817)	UNDER	(\$803,971)
Variance From Estimate	UNDER	-1.21%	UNDER	-2.01%
Actual Prior Year		\$5,123,896		\$37,037,655
				•
Total Fiscal Year 2024 Estima	ite			\$68,445,273
Percent Of Total Estimate Spe	ent			57.16%
Percent Of Budget Year Com	oleted	7	month(s)	58.33%

**DESCRIPTION:** This category consists of all expenditures contained within this report.

**COMMENTS:** FYTD expenditures are trending in line with the forecast. However, the dollar amount is significant. This difference is primarily related to wages and purchase of supplies/materials.

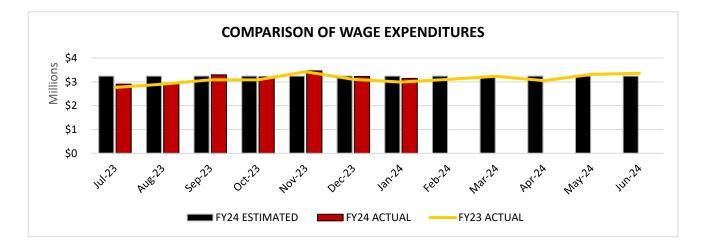


## COMPARISON OF WAGE EXPENDITURES January 31, 2024

		Monthly		Fiscal Year 2024 Year-to-Date
Actual Wage Expenditures		\$3,145,096		\$22,185,729
Estimated Wage Expenditures		\$3,238,351		\$22,668,457
Variance From Estimate	UNDER	(\$93,255)	UNDER	(\$482,728)
Variance From Estimate	UNDER	-2.88%	UNDER	-2.13%
Actual Drive Veen		¢0,000,057		<b>©04 054 447</b>
Actual Prior Year		\$2,992,357		\$21,351,147
Total Fiscal Year 2024 Estimate				\$38,860,207
Percent Of Total Estimate Spent				57.09%
Percent Of Budget Year Complete	d	<b>7</b> r	nonth(s)	58.33%
Percent of Wage Expenditures to Revenues				66.24%
Percent of Wage Expenditures to Total Expenditures				56.71%
Total Percent of Wages & Fringes	to Expenditure	es		80.34%

**DESCRIPTION:** This category consists of regular wages, substitute wages, and supplementals, etc.

**COMMENTS:** FYTD expenditures are trending in line with the forecast. The dollar value is significant, but we expect this to even out once all winter supplementals are paid.

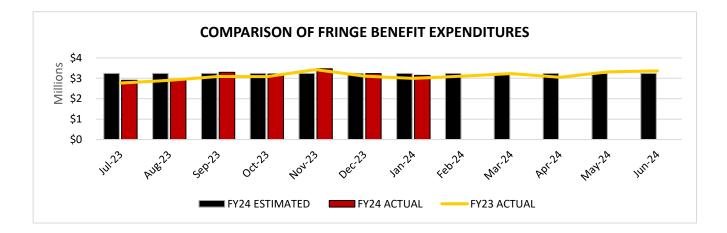


# COMPARISON OF FRINGE BENEFIT EXPENDITURES January 31, 2024

		Monthly		Fiscal Year 2024 Year-to-Date
Actual Fringe Benefit Expenditu	res	\$1,416,741		\$9,244,413
Estimated Fringe Benefit Expenditures		\$1,315,480		\$9,208,360
Variance From Estimate	OVER	\$101,261	OVER	\$36,053
Variance From Estimate	OVER	7.70%	OVER	0.39%
Actual Prior Year		\$1,273,119		\$9,224,718
Total Fiscal Year 2024 Estimate				\$15,785,756
Percent Of Total Estimate Spen	t			58.56%
Percent Of Budget Year Comple	eted	<b>7</b> m	nonth(s)	58.33%
Percent of Fringe Benefits to Re Total Percent of Wages & Fring				27.60% 93.83%
Percent of Fringe Benefits to To	tal Expenditures			23.63%
Total Percent of Wages & Fring	es to Expenditure	es		80.34%

**DESCRIPTION:** This category consists of employee insurance programs, retirement, Medicare, etc.

**COMMENTS:** FYTD expenditures are trending in line with the forecast.

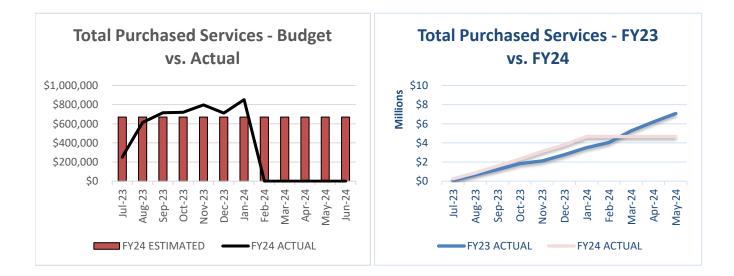


# COMPARISON OF PURCHASED SERVICE EXPENDITURES January 31, 2024

		Monthly		Fiscal Year 2024 Year-to-Date
Actual Service Expenditures		\$851,826		\$4,659,810
Estimated Service Expenditures		\$669,170		\$4,684,190
Variance From Estimate	OVER	\$182,656	UNDER	(\$24,380)
Variance From Estimate	OVER	27.30%	UNDER	-0.52%
Actual Prior Year		\$724,370		\$3,498,966
				<b>*</b> 2 222 225
Total Fiscal Year 2024 Estimate				\$8,030,035
Percent Of Total Estimate Spent				58.03%
Percent Of Budget Year Completed		7	month(s)	58.33%

**DESCRIPTION:** This category consists of contract services, utilities, lease purchase costs, repairs, etc.

#### **COMMENTS:** FYTD expenditures are trending in line with the forecast.

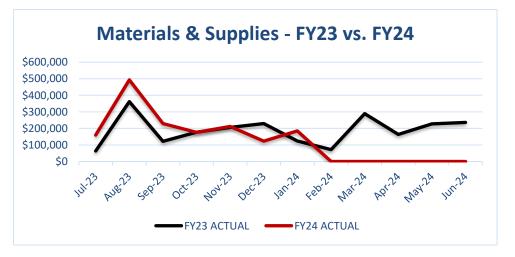


# COMPARISON OF SUPPLIES & MATERIAL EXPENDITURES January 31, 2024

		Monthly		Fiscal Year 2024 Year-to-Date
Actual Material Expenditures		\$184,748		\$1,577,725
Estimated Material Expenditures		\$274,548		\$1,921,836
Variance From Estimate	UNDER	(\$89,800)	UNDER	(\$344,111)
Variance From Estimate	UNDER	-32.71%	UNDER	-17.91%
		\$404450		<b>*</b> 1 000 010
Actual Prior Year		\$124,150		\$1,282,819
Total Fiscal Year 2024 Estimate				\$3,294,582
Percent Of Total Estimate Spent				47.89%
Percent Of Budget Year Completed		<b>7</b> r	nonth(s)	58.33%

**DESCRIPTION:** This category consists of office supplies and instructional supplies.

# **COMMENTS:** FYTD expenditures are trending less than the forecast. Overall, spend for materials & supplies is higher than it was at this time last year. We have added the legislative change for gifted funding, as well as an add for district-wide curriculum to our estimates for this fiscal year.

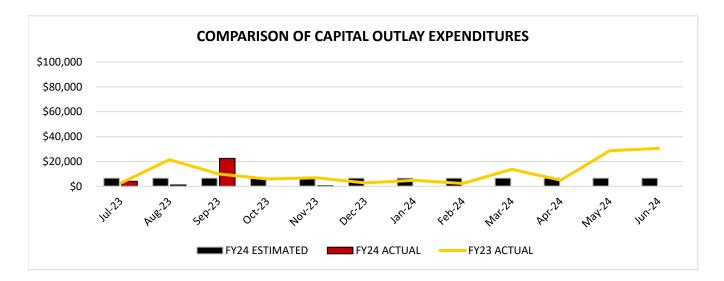


# COMPARISON OF EQUIPMENT & CAPITAL EXPENDITURES January 31, 2024

		Monthly		Fiscal Year 2024 Year-to-Date
Actual Equipment Expenditures		\$0		\$27,885
Estimated Equipment Expenditures		\$6,444		\$45,108
Variance From Estimate	UNDER	(\$6,444)	UNDER	(\$17,223)
Variance From Estimate	UNDER	-100.00%	UNDER	-38.18%
Actual Prior Year		\$4,729		\$53,887
Total Fiscal Year 2024 Estimate				\$77,332
Percent Of Total Estimate Spent				36.06%
		_		
Percent Of Budget Year Completed		1	month(s)	58.33%

**DESCRIPTION:** This category consists of new and replacement equipment, and capital outlay.

# **COMMENTS:** FYTD expenditures are trending less than the forecast. Capital expenditures are dependent upon need, so costs tend to be inconsistent throughout the year.

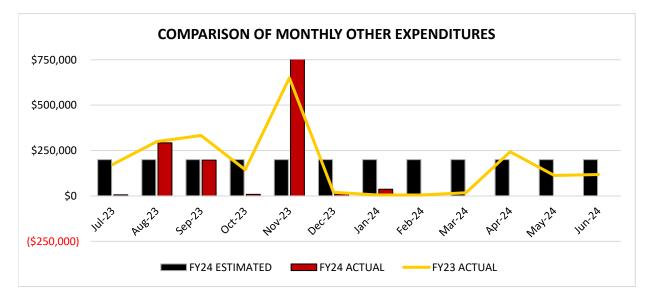


## COMPARISON OF ALL OTHER EXPENDITURES January 31, 2024

		Monthly		Fiscal Year 2024 Year-to-Date
Actual Other Expenditures		\$36,546		\$1,426,877
Estimated Other Expenditures		\$199,780		\$1,398,460
Variance From Estimate	UNDER	(\$163,234)	OVER	\$28,417
Variance From Estimate	UNDER	-81.71%	OVER	2.03%
Actual Prior Year		\$5,171		\$1,626,118
				· // -
Total Fiscal Year 2024 Estima	te			\$2,397,362
Percent Of Total Estimate Spe	ent			59.52%
Percent Of Budget Year Comp	leted	7 :	month(s)	58.33%

**DESCRIPTION:** This category consists of advances, transfers, contingencies, auditor/treasurer fees, county board deductions, etc.

**COMMENTS:** FYTD expenditures are trending in line with the forecast. This category is volatile, highly dependent upon time of the year.



# **SECTION II**

Fiscal Policy



# **Fiscal Policy**



#### 1. Structurally Balanced Budget

The annual Operating Budget will be structurally balanced throughout the budget process. Recurring revenues will equal or exceed recurring expenditures in both the proposed and adopted Operating Budgets. If a structural imbalance occurs, a plan will be developed by the Superintendent and Treasurer to bring the budget back into structural balance.

#### 2. Report on How the Budget Is Balanced

The District Superintendent and Treasurer shall report to the Board on how the budget is balanced with a concise narrative, and if the budget is not in balance, the Superintendent and Treasurer will clearly delineate why and present a plan of options for corrective action within 90 days of the initial report.

#### **3.** General Fund Balance

The District shall maintain a General Fund Balance as follows:

• An unencumbered operating reserve equivalent to 10% (36.5 days of operating cash) or more of the General Fund's annual expenditure budget at fiscal year-end.

• The District will also only expend up to 100% of the District's annual available resources minus the prior year's reserve without board approval until an unencumbered operating reserve of 20% is met.

#### 4. Use of One-Time Resources

Once the General Fund budget is brought into structural balance, one-time resources such as proceeds from asset sales, debt refinancing, one-time grants, revenue windfalls, budget savings, and similar non-recurring revenues shall not be used for current or new operating expenses. Appropriate uses of one-time resources include establishing and rebuilding emergency and operating reserves, early retirement of debt, capital expenditures and other non-recurring expenditures.

#### 5. Accounting and Financial Reporting

The District will conform to generally accepted accounting principles as promulgated by Government Account Standards Board (GASB) and the Government Finance Officers Association (GFOA). Reporting will include the following:

• Interim Financial Reports: The Treasurer will prepare monthly financial reports for the Board of Education that analyze and evaluate the District's financial performance based upon the District's spending plan which is a month by month breakdown of anticipated revenues and expenditures for the entire fiscal year.

• Red Flag Exceptions: The Treasurer shall advise the Board of Education of significant negative or positive financial information as soon as he or she becomes aware of it and assesses the impact of the financial information on the District's financial situation.

#### 6. Grants

District Staff will identify, apply for and effectively administer federal, state, local and other grants, which address the District's priorities and policy objectives and provide a positive cost benefit to the District, as determined by the Superintendent or his/her designee.

#### 7. Financial Planning

The District shall develop a long-range financial plan that forecasts General Fund expenditures and revenues, which will include three years of history and five years of projections. The long-range financial plan will be updated and filed with the State of Ohio before every May 31st and October 31st. As part of the budget process, the Treasurer will advise the Board of potential long-range positive and negative trends along with an executive summary of those trends. The long-range financial plan should include an analysis of such factors as:

- State Revenue and Expenditure Impacts
- Legislative Issues Passed and Pending
- Real Estate Development Commercial and Residential
- Demographic Changes Effecting Student Population
- And Other Indicators Affecting Funding and Expenditures

#### 8. General Obligation Debt Limits

In keeping with the policy of fiscal responsibility, the District will stay within the General Assemblies debt limitations of nine percent of its tax valuation, except where allowed by law.

#### 9. Policy Annual Review

Each fiscal year, the District's Community Audit Advisory Committee (CAAC) will review/revise this policy and make recommendations to the Board of Education for adoption.

# **SECTION III**

Cash Summary Report (all funds) Disbursement Summary Report Lebanon CSD Bank Reconciliation Report Lebanon CSD Payroll Reconciliation Report Lebanon CSD Investment Report Lebanon CSD Interest Earnings Report



Full Account Code	Description	Initial Cash	MTD Received	FYTD Received	MTD Expended	FYTD Expended	Fund Balance	Encumbrance	Unencumbered Balance
001-0000	General Fund	\$ 26,220,438.33	\$ 1,995,221.27	\$ 33,495,306.26	\$ 5,635,856.34	\$ 39,123,340.22	\$ 20,592,404.37	\$ 2,601,517.03	\$ 17,990,887.34
002-0000	Bond Retirement Fund	9,421,830.08	664.44	2,183,328.63	0.00	3,874,509.90	7,730,648.81	0.00	7,730,648.81
003-9008	Lebanon Athletic Facilities Improvements	2,594,312.96	30,005.04	576,070.32	29,620.00	736,900.00	2,433,483.28	2,300,857.49	132,625.79
003-9099	Capital Projects Fund	3,743,172.58	35,437.82	725,582.25	0.00	1,885,997.77	2,582,757.06	1,594,195.24	988,561.82
004-9000	Building Fund	45,248.18	94.00	456.94	0.00	0.00	45,705.12	0.00	45,705.12
004-9001	Energy Conservation Fund	9,994.32	0.00	0.00	0.00	0.00	9,994.32	0.00	9,994.32
004-9002	2013 Building Fund LFI	324,393.01	0.00	0.00	0.00	0.00	324,393.01	34,572.16	289,820.85
004-9003	Building Fund/LFI Interest	(5,197.71)	0.00	0.00	0.00	0.00	(5,197.71)	40,956.31	(46,154.02)
006-0000	Cafeteria Fund	881,710.19	147,387.04	959,189.78	198,320.78	1,120,520.30	720,379.67	155,930.51	564,449.16
007-9003	Lebanon CSD Administration Scholarship Fund	1,389.82	(142.03)	132.77	0.00	0.00	1,522.59	0.00	1,522.59
007-9006	Dennis Barr Jeffery Memorial Scholarship Fund	306.62	(50.41)	10.22	0.00	0.00	316.84	0.00	316.84
007-9007	Audrey Aileen Kite Scholarship Fund	135,608.39	4,548.62	4,548.62	0.00	0.00	140,157.01	0.00	140,157.01
007-9009	Jarod Bennett Memorial Fund	576.01	(96.17)	17.42	0.00	0.00	593.43	0.00	593.43
007-9013	Donald L. Palmer Scholarship Fund	8,446.54	(1,411.60)	258.56	0.00	0.00	8,705.10	0.00	8,705.10
007-9017	Diversity and Achievement Scholarship	527.17	(95.57)	8.67	0.00	0.00	535.84	0.00	535.84
007-9019	Gloria Taylor Memorial Scholarship	12,346.28	(2,063.79)	377.44	0.00	0.00	12,723.72	0.00	12,723.72
007-9020	Misc. Scholarships	1,000.00	0.00	0.00	0.00	0.00	1,000.00	0.00	1,000.00
007-9100	Molly McCool Memorial Scholarship Fund	229.52	(38.33)	7.06	0.00	0.00	236.58	0.00	236.58
007-9101	Rosalee Satchell/Domino's Pizza Scholar. Fund	7,485.46	251.06	251.06	0.00	0.00	7,736.52	0.00	7,736.52
008-0000	Louisa Jurey Wright Scholarship Fund	15,278.74	73.72	502.29	0.00	0.00	15,781.03	0.00	15,781.03
008-9001	Michael Rourke Scholarship Fund	3,494.97	16.86	114.89	0.00	0.00	3,609.86	0.00	3,609.86
008-9002	Friends of Academics Scholarship Fund	100,900.71	486.86	3,317.13	0.00	0.00	104,217.84	0.00	104,217.84
008-9004	Ron LeFeber Memorial Scholarship Fund	6,663.65	283.33	470.24	0.00	0.00	7,133.89	0.00	7,133.89
009-9004	LJHS USS Fund	5,313.08	1,693.31	43,662.07	2,244.55	19,552.34	29,422.81	4,344.62	25,078.19
009-9005	LHS USS Fund	208,691.20	15,635.53	227,203.07	9,138.67	169,441.29	266,452.98	121,430.70	145,022.28
009-9006	Bowman USS Fund	130.64	608.00	42,172.00	0.00	38,361.89	3,940.75	50.00	3,890.75
009-9007	Berry USS Fund	2,225.37	323.00	26,747.00	2,261.89	25,377.18	3,595.19	240.25	3,354.94
009-9008	Donovan USS Fund	12,058.28	519.00	27,699.25	441.68	20,534.08	19,223.45	1,283.83	17,939.62
009-9009	Art USS Fund	0.00	1,076.50	21,042.06	0.00	14,838.74	6,203.32	149.18	6,054.14
009-9010	Math Grades 6-8 USS	0.00	640.50	17,148.00	0.00	94,922.40	(77,774.40)	0.00	(77,774.40)
009-9011	Virtual Learning Supplies	7,393.10	0.00	0.00	0.00	0.00	7,393.10	0.00	7,393.10
010-9000	Classroom Facilities Project State Share	(421,796.98)	(707.65)	(707.65)	(2,584.53)	17,256.83	(439,761.46)	334,036.37	(773,797.83)

Full Account Code	Description	Initial Cash	MTD Received	FYTD Received	MTD Expended	FYTD Expended	Fund Balance	Encumbrance	Unencumbered Balance
010-9001	Classroom Facilities Project Local Share	\$ (57,509.28)	\$ 0.00	\$ 0.00	\$ 2,584.53	\$ 9,531.17	\$ (67,040.45)	\$ 184,938.93	\$ (251,979.38)
010-9900	Classroom Facilities State Share/Interest	332,522.22	707.65	707.65	0.00	0.00	333,229.87	0.00	333,229.87
010-9901	Classroom Facilities Local Share/Interest	984,212.46	19,752.12	498,923.10	0.00	0.00	1,483,135.56	0.00	1,483,135.56
018-9000	LJHS Neediest Kids of All	514.94	0.00	400.00	399.48	399.48	515.46	0.00	515.46
018-9001	Bowman Neediest Kids of All	7.93	0.00	1,500.00	508.81	949.71	558.22	558.22	0.00
018-9002	LJHS Morning Market	6,473.03	83.00	513.00	196.05	406.94	6,579.09	308.04	6,271.05
018-9003	Donovan Neediest Kids of All	831.68	0.00	2,000.00	0.00	884.20	1,947.48	1,115.80	831.68
018-9005	Berry Neediest Kids of All	15.27	0.00	1,000.00	0.00	489.87	525.40	510.13	15.27
018-9007	LJHS Teachers' Lounge	1,261.67	0.00	104.59	0.00	0.00	1,366.26	0.00	1,366.26
018-9010	Transportation Dept's Lounge	279.39	0.00	94.35	0.00	0.00	373.74	0.00	373.74
018-9011	Donovan Media Center	9,264.25	0.00	6,322.39	0.00	6,341.74	9,244.90	0.00	9,244.90
018-9013	Bowman Media Center	8,544.27	341.76	8,391.00	0.00	5,087.42	11,847.85	1,386.85	10,461.00
018-9015	LJHS Building Fund	18,411.85	438.60	8,524.95	0.00	14,972.97	11,963.83	722.50	11,241.33
018-9016	Camp Joy (Berry)	11,488.75	0.00	0.00	0.00	0.00	11,488.75	0.00	11,488.75
018-9019	Donovan Building Fund	5,988.71	4,737.25	10,151.93	2,018.96	19,082.05	(2,941.41)	3,564.50	(6,505.91)
018-9021	Bowman Building Fund - Student	26,641.73	5,607.45	12,793.68	6,699.10	16,827.91	22,607.50	2,385.41	20,222.09
018-9023	Berry Building Fund	9,258.99	109.70	658.63	1,365.79	7,950.49	1,967.13	4,748.23	(2,781.10)
018-9024	LHS Building Fund	9,268.81	38.56	5,956.73	246.65	6,951.82	8,273.72	4,040.90	4,232.82
018-9025	LHS Bridges	293.19	0.00	2,950.00	0.00	1,159.08	2,084.11	82.48	2,001.63
018-9027	LJHS Media Center	2,011.76	0.00	0.00	0.00	0.58	2,011.18	1,000.00	1,011.18
018-9028	Berry Media Center	2,575.23	0.00	3,920.89	0.00	3,349.89	3,146.23	2,809.11	337.12
018-9029	Ticket Sales Fund	6.48	0.00	7,100.00	(6.48)	7,100.00	6.48	0.00	6.48
018-9030	Bowman Building Fund - Administration	0.00	0.00	0.00	(247.81)	0.00	0.00	429.01	(429.01)
018-9031	LJHS - Washington DC Trip	0.00	0.00	7,011.47	0.00	0.00	7,011.47	0.00	7,011.47
018-9032	LJHS - Red Ticket Program	2,000.00	0.00	378.24	22.47	675.40	1,702.84	574.60	1,128.24
018-9033	Bowman Book Program Fund	0.00	4,050.66	4,050.66	0.00	0.00	4,050.66	0.00	4,050.66
019-9002	Making Middle Schools Work Grant	315.00	0.00	0.00	0.00	0.00	315.00	0.00	315.00
019-9003	Greater Cincy Foundation Grant Learning Links	5.06	0.00	0.00	0.00	0.00	5.06	0.00	5.06
019-9005	Greater Cincy Foundation Grant Learning Links	12.18	0.00	0.00	0.00	0.00	12.18	0.00	12.18
019-9006	Warren County Board of Dev Disabilites Grant	4,739.92	0.00	50,000.00	5,223.28	31,339.63	23,400.29	0.00	23,400.29
019-9008	Donovan Economics Program Fund	107.24	0.00	0.00	0.00	0.00	107.24	0.00	107.24
019-9013	Marth Holden Jennings Grant - McAndrews	4,811.25	0.00	0.00	0.00	0.00	4,811.25	0.00	4,811.25
019-9014	Morning Movers Grant	73.33	0.00	0.00	0.00	0.00	73.33	0.00	73.33
019-9016	FUSE Grant - Donovan	0.00	0.00	4,400.00	0.00	0.00	4,400.00	0.00	4,400.00

Full Account Code	Description	Initial Cash	MTD Received F	YTD Received	MTD Expended	FYTD Expended	Fund Balance	Encumbrance	Unencumbered Balance
019-9019	Virginia Hamilton Grant	\$ 6.06	\$ 0.00	\$ 0.00	\$ 0.00	\$ 6.06	\$ 0.00	\$ 0.00	\$ 0.00
019-9020	LEARNING LINKS GRANT - SENSORY BREAKS LHS	12.21	0.00	0.00	0.00	0.00	12.21	0.00	12.21
019-9022	Hope Squad, Suicide Prevention Grant	283.39	0.00	0.00	0.00	0.00	283.39	0.00	283.39
019-9027	High Schools That Work Mini Grant - LJHS	625.03	0.00	0.00	0.00	0.00	625.03	0.00	625.03
019-9028	Learning Links Grant - Career Tech	1,296.00	0.00	0.00	0.00	0.00	1,296.00	0.00	1,296.00
019-9029	High Schools That Work Mini Grant - LHS	1,000.00	0.00	0.00	0.00	0.00	1,000.00	0.00	1,000.00
019-9030	Mental Health Board Grant - FY24	0.00	0.00	2,200.00	2,200.00	2,200.00	0.00	0.00	0.00
022-9000	Volleyball Tournament Fund	0.00	0.00	3,992.00	0.00	3,360.71	631.29	0.00	631.29
022-9001	Boys Soccer Tournament Fund	0.00	0.00	277.00	0.00	409.33	(132.33)	0.00	(132.33)
022-9007	Football Tournament Fund	0.00	0.00	4,160.00	0.00	1,771.32	2,388.68	0.00	2,388.68
034-0000	Classroom Facilities Maintenance .5 Mill	773,746.16	1,645.56	228,137.29	19,750.00	201,802.20	800,081.25	38,946.00	761,135.25
200-9000	Junior Council on World Affairs	1,339.06	0.00	0.00	0.00	0.00	1,339.06	0.00	1,339.06
200-9001	LHS Art Club	164.94	0.00	0.00	0.00	0.00	164.94	0.00	164.94
200-9003	LHS Drama Club	11,123.49	0.00	0.00	227.02	3,167.02	7,956.47	372.98	7,583.49
200-9004	LHS French Club	362.22	0.00	0.00	0.00	0.00	362.22	0.00	362.22
200-9005	LHS Spanish Club	748.08	0.00	0.00	0.00	0.00	748.08	0.00	748.08
200-9006	LHS FCCLA	4,432.33	0.00	0.00	0.00	300.00	4,132.33	0.00	4,132.33
200-9007	FBLA	2,473.40	0.00	10,376.00	920.00	1,840.00	11,009.40	7,370.00	3,639.40
200-9008	LHS National Honor Society	3,868.45	0.00	943.00	24.45	889.25	3,922.20	202.65	3,719.55
200-9011	LHS Recording Club	1,061.89	0.00	0.00	0.00	1,000.00	61.89	0.00	61.89
200-9012	AFJROTC	8,960.67	100.00	1,580.00	248.35	2,657.96	7,882.71	1,399.80	6,482.91
200-9013	LJHS Student Council	9,103.38	0.00	0.00	0.00	269.98	8,833.40	300.00	8,533.40
200-9016	LHS Student Council	24,098.31	(2,413.64)	41,852.37	540.65	20,326.28	45,624.40	8,226.99	37,397.41
200-9017	LJHS Warrior Pride Yearbook	14,824.20	0.00	0.00	38.23	(301.65)	15,125.85	157.26	14,968.59
200-9025	Key Club	1,592.77	250.00	715.00	0.00	310.00	1,997.77	90.00	1,907.77
200-9027	LHS Outdoor Adventure Club	1,900.62	0.00	0.00	0.00	0.00	1,900.62	0.00	1,900.62
200-9029	LHS Yearbook	27,469.25	300.00	12,815.00	0.00	1,822.76	38,461.49	2,110.24	36,351.25
200-9030	LJHS Spear Club	1,635.87	0.00	0.00	46.23	46.23	1,589.64	303.77	1,285.87
200-9032	LHS Ecology Club	393.22	0.00	0.00	0.00	0.00	393.22	0.00	393.22
200-9033	LHS Science Olympiad Fund	(203.46)	0.00	158.92	0.00	0.00	(44.54)	0.00	(44.54)
200-9035	LJHS Drama Club	31,852.62	(543.51)	5,342.77	(539.28)	5,814.77	31,380.62	2,070.23	29,310.39
200-9037	LJHS Renaissance Academic Success	1,090.53	0.00	3.00	0.00	1,124.37	(30.84)	300.00	(330.84)
200-9038	LHS Intramurals	210.27	0.00	0.00	0.00	0.00	210.27	0.00	210.27
200-9040	Daylight Prom	1,516.77	200.00	700.00	0.00	0.00	2,216.77	0.00	2,216.77
200-9045	LJHS Science Club	536.85	0.00	0.00	0.00	0.00	536.85	0.00	536.85
200-9046	LHS Gender Sexuality Alliance	887.10	0.00	0.00	0.00	0.00	887.10	0.00	887.10

Full Account Code	Description	Initial Cash	MTD Received	FYTD Received	MTD Expended	FYTD Expended	Fund Balance	Encumbrance	Unencumbered Balance
	(GSA)								Datance
200-9047	LJHS Builders' Club	\$ 22.50	\$ 0.00	\$ 0.00	\$ 0.00	\$ 0.00	\$ 22.50	\$ 0.00	\$ 22.50
200-9048	LHS Class of 2022	8,531.94	0.00	0.00	0.00	8,531.94	0.00	0.00	0.00
200-9050	LJHS Pop Culture Club	247.86	0.00	0.00	0.00	0.00	247.86	0.00	247.86
200-9051	LHS Beverage Cart	752.04	0.00	0.00	0.00	338.00	414.04	0.00	414.04
200-9052	LHS Class of 2023	1,216.81	0.00	0.00	(140.95)	0.00	1,216.81	0.00	1,216.81
200-9054	LHS Hope Squad	1,392.10	0.00	0.00	0.00	371.70	1,020.40	0.00	1,020.40
200-9055	LJHS WarZone	912.69	0.00	706.00	0.00	1,050.39	568.30	0.00	568.30
200-9056	LHS Class of 2024	3,358.54	0.00	293.00	0.00	274.99	3,376.55	1,056.58	2,319.97
200-9057	LHS Class of 2025	2,424.14	0.00	2,931.00	0.00	356.51	4,998.63	0.00	4,998.63
200-9058	Berry Student Council	1,602.40	0.00	0.00	0.00	1,180.00	422.40	0.00	422.40
200-9059	LHS Class of 2026	649.20	0.00	532.42	41.60	314.16	867.46	23.40	844.06
200-9060	LHS Maroon Makers	60.00	0.00	0.00	0.00	0.00	60.00	0.00	60.00
200-9061	LHS Class of 2027	0.00	0.00	1,830.00	0.00	956.25	873.75	0.00	873.75
300-9401	Varsity Winter Guard	0.00	4,215.00	6,515.00	773.41	3,925.25	2,589.75	1,950.00	639.75
300-9402	Junior Varsity Winter Guard	0.00	2,490.00	5,440.00	1,366.18	1,720.77	3,719.23	809.50	2,909.73
300-9403	Intermediate Winter Guard	0.00	0.00	0.00	0.00	250.58	(250.58)	0.00	(250.58)
300-9404	LHS Drumline	127.07	575.00	8,350.00	312.81	1,012.81	7,464.26	6,513.00	951.26
300-9406	Orchestra	0.00	109.90	9,578.50	355.51	3,846.43	5,732.07	307.65	5,424.42
300-9500	LHS Athletic Department	102,060.31	7,895.87	256,457.16	24,562.42	254,853.30	103,664.17	68,138.07	35,526.10
300-9505	LHS Captain's Council	670.03	0.00	0.00	0.00	250.87	419.16	405.17	13.99
300-9506	Boys Club Volleyball	5,735.27	0.00	0.00	831.60	1,482.60	4,252.67	244.00	4,008.67
300-9513	Indoor Track & Field	791.00	660.00	2,090.00	1,150.00	1,150.00	1,731.00	0.00	1,731.00
300-9514	LJHS Athletic Department	0.00	3,443.70	29,032.96	118.17	15,545.50	13,487.46	9,621.29	3,866.17
300-9515	LJHS Athletic Concessions	855.08	0.00	0.00	0.00	0.00	855.08	0.00	855.08
300-9516	LHS Dance Team	1,458.10	0.00	439.66	270.00	415.75	1,482.01	1,404.25	77.76
300-9993	LHS Baseball Team - Historical Society	5,496.36	0.00	7,500.48	689.00	8,304.00	4,692.84	1,998.00	2,694.84
401-9022	St. Francis Auxiliary Services FY22	38,553.29	0.00	0.00	0.00	38,553.29	0.00	0.00	0.00
401-9023	St. Francis Auxiliary Services FY23	43,294.10	0.00	0.00	0.00	43,294.10	0.00	0.00	0.00
401-9024	St. Francis Auxiliary Services FY24	0.00	113.15	75,507.69	5,106.15	20,495.13	55,012.56	1,519.98	53,492.58
401-9122	Lebanon United Methodist Kindergarten FY22	11,410.81	0.00	0.00	0.00	11,410.81	0.00	0.00	0.00
401-9123	Lebanon United Methodist Kindergarten FY23	5,853.18	0.00	0.00	0.00	5,853.18	0.00	0.00	0.00
401-9124	Lebanon United Methodist Kindergarten FY24	0.00	9.59	5,163.76	69.60	502.15	4,661.61	300.00	4,361.61
401-9223	Lebanon Christian Auxiliary Services FY23	128,319.75	0.00	0.00	0.00	128,319.75	0.00	0.00	0.00
401-9224	Lebanon Christian Auxiliary Services FY24	0.00	62.34	215,071.10	36,756.40	184,759.63	30,311.47	836.91	29,474.56

Full Account Code	Description	Initial Cash	MTD Received	FYTD Received	MTD Expended	FYTD Expended	Fund Balance	Encumbrance	Jnencumbered Balance
451-9022	FY 22 Connectivity Grant	\$ 4,500.00	\$ 0.00	\$ 0.00	\$ 0.00	\$ 0.00	\$ 4,500.00	\$ 0.00	\$ 4,500.00
451-9023	FY 23 Network Subsidy	9,000.00	0.00	0.00	0.00	0.00	9,000.00	0.00	9,000.00
451-9024	Data Communication Fund	0.00	0.00	4,730.50	0.00	0.00	4,730.50	0.00	4,730.50
461-9023	Making Middle Schools Work FY23	(4,000.00)	0.00	4,000.00	0.00	0.00	0.00	0.00	0.00
461-9118	Making Middle Grades Work - Berry	115.34	0.00	0.00	0.00	0.00	115.34	0.00	115.34
467-9020	Student Wellness and Success Fund	213,125.75	0.00	0.00	6,921.04	78,631.40	134,494.35	0.00	134,494.35
499-9020	School Safety Grant	15,799.25	0.00	0.00	0.00	2,788.00	13,011.25	0.00	13,011.25
499-9023	School Safety Grant FY 23	39,811.36	0.00	0.00	0.00	27,939.36	11,872.00	11,872.00	0.00
499-9124	Parent Mentor Grant FY 24	0.00	0.00	8,466.16	411.29	11,216.76	(2,750.60)	0.00	(2,750.60)
507-9123	ESSER ARP Grant Funds (COVID) - FY23	(120,499.08)	0.00	734,814.58	0.00	614,315.50	0.00	100,000.00	(100,000.00)
507-9124	ESSER ARP Grant Funds (COVID) - FY24	0.00	274,155.56	274,155.56	66,534.30	340,689.86	(66,534.30)	0.00	(66,534.30)
507-9323	ARP Homeless Grant - FY 23	(3,473.49)	0.00	3,473.49	0.00	0.00	0.00	0.00	0.00
507-9324	ARP Homeless Grant - FY 24	0.00	0.00	1,474.65	0.00	1,474.65	0.00	3,000.00	(3,000.00)
516-9023	IDEA, PART B FY 23	(389,683.16)	0.00	599,523.45	0.00	209,840.29	0.00	0.00	0.00
516-9024	IDEA, PART B FY 24	0.00	0.00	381,727.79	116,338.79	580,720.69	(198,992.90)	6,601.79	(205,594.69)
516-9222	IDEA, Part B ESSER Funds	(8,010.08)	0.00	8,010.08	0.00	0.00	0.00	0.00	0.00
516-9223	IDEA, Part B ESSER Funds	(58,564.56)	85,455.58	154,549.66	0.00	95,985.10	0.00	0.00	0.00
551-9023	Title III, LEP FY 23	(13,191.92)	0.00	13,191.92	0.00	0.00	0.00	0.00	0.00
551-9024	Title III, LEP FY 24	0.00	360.38	8,653.04	720.76	9,373.80	(720.76)	0.00	(720.76)
572-9023	TITLE I FY 23	(40,540.22)	3,128.86	114,131.29	0.00	73,591.07	0.00	0.00	0.00
572-9024	TITLE I FY 24	0.00	57,176.99	260,458.75	62,911.57	318,294.67	(57,835.92)	655.87	(58,491.79)
572-9123	Expanding Opportunities Grant FY23	(12,488.89)	0.00	12,488.89	0.00	0.00	0.00	0.00	0.00
584-9023	Title IV-A Student Support & Acad. Enrich.	0.00	0.00	7,282.85	0.00	7,282.85	0.00	0.00	0.00
584-9024	Title IV-A Student Support & Acad. Enrich.	0.00	0.00	6,750.00	0.00	6,750.00	0.00	10,500.00	(10,500.00)
584-9124	Title IV-A Stronger Connections Grant	0.00	0.00	0.00	0.00	0.00	0.00	3,600.00	(3,600.00)
587-9023	IDEA, Early Childhood Education FY 23	(29,772.17)	0.00	29,772.17	0.00	0.00	0.00	0.00	0.00
587-9024	IDEA, Early Childhood Education FY 24	0.00	1,788.55	8,942.75	3,577.10	12,519.85	(3,577.10)	0.00	(3,577.10)
587-9123	ARP IDEA Early Childhood - FY23	(3,043.76)	4,145.50	16,938.10	0.00	13,894.34	0.00	0.00	0.00
590-9023	TITLE II-A FY 23	0.00	0.00	18,957.45	0.00	18,957.45	0.00	0.00	0.00
590-9024	TITLE II-A FY 24	0.00	7,241.82	48,751.09	25,663.89	41,509.27	7,241.82	0.00	7,241.82
599-9023	School Safety Grant OFCC FY23	346,564.01	0.00	0.00	492.95	70,258.00	276,306.01	276,306.01	0.00
599-9024	Emergency Connectivity Fund Grant	(87,807.41)	0.00	74,025.00	0.00	0.00	(13,782.41)	0.00	(13,782.41)
Grand Total		\$ \$	<b>2,718,793.30</b>	\$ \$	6,273,599.45	\$	\$	\$ 7,968,251.79	\$

45,880,645.04

42,728,729.91

50,799,222.63 37,810,152.32

29,841,900.53

<b>Reference Number</b>	Check Number Type Da	te Name	Vendor # Status	Reconcile Date Void Date	Amount
46947	0 ACCOUNTS_PAYA 1/24/202 BLE	4 US BANK	901095 VOID	2/2/2024	\$ 369.92
46725	188270 ACCOUNTS_PAYA 1/3/2024 BLE	4IMPRINT, INC.	803345 RECONCILED	1/31/2024	1,717.35
46688	188271 ACCOUNTS_PAYA 1/3/2024 BLE	Ace Hardware W.C.	802545 RECONCILED	1/31/2024	26.99
46726	188272 ACCOUNTS_PAYA 1/3/2024 BLE		804036 RECONCILED	1/31/2024	255.92
46694	188273 ACCOUNTS_PAYA 1/3/2024 BLE	ALCOR SUPPLY COMPANY	809425 RECONCILED	1/31/2024	674.20
46669	188274 ACCOUNTS_PAYA 1/3/2024 BLE		808695 RECONCILED	1/31/2024	872.20
46735	188275 ACCOUNTS_PAYA  1/3/2024 BLE		809915 OUTSTANDING		36.11
46721	188276 ACCOUNTS_PAYA  1/3/2024 BLE	AVID SIGNS PLUS LLC.	809483 RECONCILED	1/31/2024	330.00
46693	188277 ACCOUNTS_PAYA 1/3/2024 BLE		20330 RECONCILED	1/31/2024	133.10
46722	188278 ACCOUNTS_PAYA  1/3/2024 BLE		20920 RECONCILED	1/31/2024	2,500.00
46676	188279 ACCOUNTS_PAYA 1/3/2024 BLE		21137 RECONCILED	1/31/2024	279.73
46668	188280 ACCOUNTS_PAYA 1/3/2024 BLE	CAPITAL ONE	220900 RECONCILED	1/31/2024	630.51
46730	188281 ACCOUNTS_PAYA 1/3/2024 BLE	CHARD SNYDER & ASSOCIATES	806236 RECONCILED	1/31/2024	1,082.00
46690	188282 ACCOUNTS_PAYA 1/3/2024 BLE		802777 RECONCILED	1/31/2024	69.60
46715	188283 ACCOUNTS_PAYA 1/3/2024 BLE		803940 RECONCILED	1/31/2024	90.00
46702	188284 ACCOUNTS_PAYA 1/3/2024 BLE	CROCKETT; MICHELLE	807148 RECONCILED	1/31/2024	37.09
46710	188285 ACCOUNTS_PAYA 1/3/2024 BLE		31760 RECONCILED	1/31/2024	433.50
46712	188286 ACCOUNTS_PAYA 1/3/2024 BLE		808405 RECONCILED	1/31/2024	565.20
46674	188287 ACCOUNTS_PAYA 1/3/2024 BLE	DUKE ENERGY	30760 RECONCILED	1/31/2024	3,941.55
46711	188288 ACCOUNTS_PAYA 1/3/2024 BLE	ELIZABETH ROEHL	810251 OUTSTANDING		11.60
46703	188289 ACCOUNTS_PAYA 1/3/2024 BLE		808116 RECONCILED	1/31/2024	16.65
46718	188290 ACCOUNTS_PAYA 1/3/2024 BLE	FRANK; ANNA	806490 RECONCILED	1/31/2024	32.21
46706	188291 ACCOUNTS_PAYA 1/3/2024 BLE	HARRISON HS ATHLETICS	810164 RECONCILED	1/31/2024	350.00

Reference Number Che	ock Number Type Date	Name	Vendor # Status	Reconcile Date Void Date	Amount
46689	188292 ACCOUNTS_PAYA 1/3/2024 BLE	HAUER MUSIC	807434 RECONCILED	1/31/2024	\$ 325.00
46672	188293 ACCOUNTS_PAYA 1/3/2024 BLE	HEATHER FRANKS	810054 RECONCILED	1/31/2024	6.34
46683	188294 ACCOUNTS_PAYA 1/3/2024 BLE	HODGES; KRISTEN	806523 RECONCILED	1/31/2024	43.00
46692	188295 ACCOUNTS_PAYA 1/3/2024 BLE	HOLTKAMP; MAGGIE	808338 RECONCILED	1/31/2024	101.53
46666	188296 ACCOUNTS_PAYA 1/3/2024 BLE	HOME DEPOT CREDIT SERVICES	80907 RECONCILED	1/31/2024	172.09
46677	188297 ACCOUNTS_PAYA 1/3/2024 BLE	IGS VENTURES, INC	810167 RECONCILED	1/31/2024	7,809.62
46684	188298 ACCOUNTS_PAYA 1/3/2024 BLE	INTERSTATE BILLING SERVICE INC	805667 RECONCILED	1/31/2024	1,503.72
46695	188299 ACCOUNTS_PAYA  1/3/2024 BLE	J.W. PEPPER & SON INC.	802092 RECONCILED	1/31/2024	779.99
46697	188300 ACCOUNTS_PAYA  1/3/2024 BLE	JEFF BURTON	810262 RECONCILED	1/31/2024	150.00
46731	188301 ACCOUNTS_PAYA  1/3/2024 BLE	JENIFER MOORHEAD	810334 RECONCILED	1/31/2024	13.20
46724	188302 ACCOUNTS_PAYA 1/3/2024 BLE	JESSICA CLARK	810126 RECONCILED	1/31/2024	27.58
46685	188303 ACCOUNTS_PAYA 1/3/2024 BLE	JOHN R THOMAS	810427 RECONCILED	1/31/2024	3,500.00
46709	188304 ACCOUNTS_PAYA 1/3/2024 BLE	JOHN ZIMPKUS	260056 RECONCILED	1/31/2024	75.00
46713	188305 ACCOUNTS_PAYA  1/3/2024 BLE	KATHERINE WHEELER	810263 RECONCILED	1/31/2024	595.00
46727	188306 ACCOUNTS_PAYA 1/3/2024 BLE	KEY BEHAVIOR SERVICES LLC	809982 RECONCILED	1/31/2024	7,808.38
46707	188307 ACCOUNTS_PAYA 1/3/2024 BLE	KING; CAELAN	809949 RECONCILED	1/31/2024	49.94
46670	188308 ACCOUNTS_PAYA 1/3/2024 BLE	KOCH REFRIGERATION CO.	110442 RECONCILED	1/31/2024	133.00
46729	188309 ACCOUNTS_PAYA  1/3/2024 BLE	KOENIG EOUIPMENT	808194 RECONCILED	1/31/2024	3.49
46700	188310 ACCOUNTS_PAYA 1/3/2024 BLE	KROGER CO.	110545 RECONCILED	1/31/2024	335.81
46691	188311 ACCOUNTS_PAYA 1/3/2024 BLE	LEBANON HIGH SCHOOL	120630 RECONCILED	1/31/2024	202.47
46686	188312 ACCOUNTS_PAYA 1/3/2024 BLE	MCHALE, ERYN	807451 RECONCILED	1/31/2024	23.88
46671	188313 ACCOUNTS_PAYA 1/3/2024 BLE	MODERN OFFICE METHODS	131480 RECONCILED	1/31/2024	559.00
46679	188314 ACCOUNTS_PAYA 1/3/2024	MONTGOMERY	131520 RECONCILED	1/31/2024	11,649.00

Reference Number Chec	k Number Type Date	Name	Vendor # Status	Reconcile Date Void Date	Amount
	BLE	COUNTY			
46720	188315 ACCOUNTS_PAYA  1/3/2024 BLE	MUSSER EXCAVATING	801796 RECONCILED	1/31/2024	\$ 6,575.00
46714	188316 ACCOUNTS_PAYA  1/3/2024 BLE	NYE; TARA	806488 RECONCILED	1/31/2024	66.14
46717	188317 ACCOUNTS_PAYA  1/3/2024 BLE	O'CONNELL, KELLY	807873 RECONCILED	1/31/2024	509.00
46737	188318 ACCOUNTS_PAYA  1/3/2024 BLE	OASSA - OH ASSOCIATION OF	150105 RECONCILED	1/31/2024	270.00
46682	188319 ACCOUNTS_PAYA  1/3/2024 BLE	OFFICE 360	810289 RECONCILED	1/31/2024	2,842.31
46704	188320 ACCOUNTS_PAYA 1/3/2024 BLE	OHIO CAT	808222 RECONCILED	1/31/2024	531.33
46719	188321 ACCOUNTS_PAYA 1/3/2024 BLE	OHIO NORTHERN UNIVERSITY	150240 RECONCILED	1/31/2024	300.00
46699	188322 ACCOUNTS_PAYA 1/3/2024 BLE	OSBA	610088 RECONCILED	1/31/2024	8,553.00
46687	188323 ACCOUNTS_PAYA 1/3/2024 BLE	PHILLIPS SUPPLY CO.	160320 RECONCILED	1/31/2024	6,281.22
46673	188324 ACCOUNTS_PAYA 1/3/2024 BLE	PRO-ED INC.	801957 RECONCILED	1/31/2024	608.30
46681	188325 ACCOUNTS_PAYA 1/3/2024 BLE	RECERTIFICATIO N SPECIALISTS, LLC	810437 RECONCILED	1/31/2024	115.00
46680	188326 ACCOUNTS_PAYA  1/3/2024 BLE	REITER DAIRY	809091 RECONCILED	1/31/2024	4,265.16
46701	188327 ACCOUNTS_PAYA 1/3/2024 BLE	RUMPKE OF OHIO INC.	804873 RECONCILED	1/31/2024	5,071.61
46734	188328 ACCOUNTS_PAYA 1/3/2024 BLE	SCHOOL NUTRITION ASSOCIATION	11073 RECONCILED	1/31/2024	161.00
46716	188329 ACCOUNTS_PAYA  1/3/2024 BLE	SILCO FIRE & SECURITY	191013 RECONCILED	1/31/2024	2,146.65
46698	188330 ACCOUNTS_PAYA 1/3/2024 BLE	STIGLER SUPPLY CO.	191859 RECONCILED	1/31/2024	541.37
46667	188331 ACCOUNTS_PAYA 1/3/2024 BLE	STRANGE: SHERRIE	191930 RECONCILED	1/31/2024	39.08
46675	188332 ACCOUNTS_PAYA 1/3/2024 BLE	SUNRISE COOPERATIVE INC.	807482 RECONCILED	1/31/2024	547.53
46696	188333 ACCOUNTS_PAYA  1/3/2024 BLE	SYCAMORE COMMUNITY SCHOOLS	192239 RECONCILED	1/31/2024	250.00
46733	188334 ACCOUNTS_PAYA  1/3/2024 BLE	THE CITY OF LEBANON	30841 RECONCILED	1/31/2024	455.00
46705	188335 ACCOUNTS_PAYA 1/3/2024 BLE	THREADIN IT UP, LLC	810422 RECONCILED	1/31/2024	587.50
46736	188336 ACCOUNTS_PAYA 1/3/2024	TOWNE PEST	200392 RECONCILED	1/31/2024	375.00

Reference Number Cl	neck Number Type Date	Name	Vendor # Status	Reconcile Date Void Date	Amount
	BLE	CONTROL			
46732	188337 ACCOUNTS_PAYA  1/3/2024 BLE	TREASURER OF STATE	520037 RECONCILED	1/31/2024	\$ 2,152.50
46678	188338 ACCOUNTS_PAYA  1/3/2024 BLE	U.S. BANK	50555 RECONCILED	1/31/2024	50.20
46708	188339 ACCOUNTS_PAYA 1/3/2024 BLE	W.R. HACKETT, INC.	804035 RECONCILED	1/31/2024	455.10
46723	188340 ACCOUNTS_PAYA  1/3/2024 BLE	WOOD, CASEY	806931 RECONCILED	1/31/2024	9.92
46738	188341 PAYROLL 1/5/2024	LEBANON CITY SCHOOL DISTRICT	OUTSTANDING		1,726,693.65
46740	188342 ACCOUNTS_PAYA  1/5/2024 BLE	STATE TEACHERS RETIREMENT SYS	901022 OUTSTANDING		14,253.93
46741	188343 ACCOUNTS_PAYA  1/5/2024 BLE	SCHOOL EMPLOYEES RETIREMENT	901030 OUTSTANDING		2,463.22
46739	188344 ACCOUNTS_PAYA  1/5/2024 BLE	LCSD PAYROLL/MEDICA RE	901041 OUTSTANDING		23,417.65
46743	188345 ACCOUNTS_PAYA  1/8/2024 BLE	COUNTRYSIDE YMCA	31487 RECONCILED	1/31/2024	1,073.50
46742	188346 ACCOUNTS_PAYA  1/8/2024 BLE	FUTURE BUSINESS LEADERS OF	60003 RECONCILED	1/31/2024	920.00
46744	188347 ACCOUNTS_PAYA  1/5/2024 BLE	WARREN COUNTY ESC	901055 OUTSTANDING		1,366.94
46745	188348 ACCOUNTS_PAYA  1/5/2024 BLE	TUITION	901090 OUTSTANDING		23,521.92
46746	188349 ACCOUNTS_PAYA  1/5/2024 BLE	STATE TEACHERS RETIREMENT SYS	901022 OUTSTANDING		193,528.00
46747	188350 ACCOUNTS_PAYA 1/5/2024 BLE	SCHOOL EMPLOYEES RETIREMENT	901030 OUTSTANDING		62,813.00
46804	188351 ACCOUNTS_PAYA  1/10/2024 BLE	A BOOK COMPANY, LLC	807922 RECONCILED	1/31/2024	482.21
46801	188352 ACCOUNTS_PAYA  1/10/2024 BLE	AGParts Worldwide	808482 RECONCILED	1/31/2024	682.00
46759	188353 ACCOUNTS_PAYA 1/10/2024 BLE	AMAZON CAPITAL SERVICES	808695 RECONCILED	1/31/2024	3,668.16
46770	188354 ACCOUNTS_PAYA  1/10/2024 BLE	ANNA'S GOURMET POPCORN	810441 RECONCILED	1/31/2024	240.00
46751	188355 ACCOUNTS_PAYA  1/10/2024 BLE	BASA	20210 RECONCILED	1/31/2024	209.00
46769	188356 ACCOUNTS_PAYA 1/10/2024 BLE	BROOKS; MARGARET JO	20992 RECONCILED	1/31/2024	13.68

<b>Reference Number</b>	Check Number Type	Date	Name	Vendor # Status	Reconcile Date Vo	id Date Amount
46827	188357 ACCOUNTS_PAYA 1	1/10/2024	BSN SPORTS , LLC	20920 RECONCILED	1/31/2024	\$ 9,579.00
46819	BLE 188358 ACCOUNTS_PAYA 1 BLE	1/10/2024	Buchert; Jamie	808958 RECONCILED	1/31/2024	7.14
46791	188359 ACCOUNTS_PAYA 1 BLE	1/10/2024	BUSKIRK; ROBYN	610032 RECONCILED	1/31/2024	42.42
46818	188360 ACCOUNTS_PAYA 1 BLE	1/10/2024	BUTLER; SCOTT	21137 RECONCILED	1/31/2024	63.31
46762	188361 ACCOUNTS_PAYA 1 BLE	1/10/2024	CALVERT; HEIDI	801868 RECONCILED	1/31/2024	18.99
46784	188362 ACCOUNTS_PAYA 1 BLE	1/10/2024	CAPITAL ONE	220900 RECONCILED	1/31/2024	611.37
46760	188363 ACCOUNTS_PAYA 1 BLE	1/10/2024	CDW GOVERNMENT INC.	30015 RECONCILED	1/31/2024	927.44
46817	188364 ACCOUNTS_PAYA 1 BLE	1/10/2024	CEDARVILLE UNIVERSITY	30293 OUTSTANDING		450.00
46809	188365 ACCOUNTS_PAYA 1 BLE	1/10/2024	CENTERING ON CHILDREN	802525 RECONCILED	1/31/2024	624.45
46797	188366 ACCOUNTS_PAYA 1 BLE	1/10/2024	CINCINNATI OCCUPATIONAL THERAPY INSTITUTE	809884 RECONCILED	1/31/2024	231.00
46792	188367 ACCOUNTS_PAYA 1 BLE	1/10/2024	COLEMAN; JENNIFER	121078 OUTSTANDING		50.80
46795	188368 ACCOUNTS_PAYA 1 BLE	1/10/2024	COLONIAL OIL INDUSTRIES, INC.	809583 RECONCILED	1/31/2024	22,483.48
46800	188369 ACCOUNTS_PAYA 1 BLE	1/10/2024	CONNER; LAURA	130074 OUTSTANDING		47.03
46786	188370 ACCOUNTS_PAYA 1 BLE	1/10/2024	CONTROLS CENTER INC	100290 RECONCILED	1/31/2024	153.55
46761	188371 ACCOUNTS_PAYA 1 BLE	1/10/2024	CORPORATION FOR FINDLAY MARKET	809437 RECONCILED	1/31/2024	202.50
46794	188372 ACCOUNTS_PAYA 1 BLE	1/10/2024	CTL CORPORATION	806880 RECONCILED	1/31/2024	2,349.19
46813	188373 ACCOUNTS_PAYA  1 BLE	1/10/2024	CULLIGAN OF FAIRBORN	31760 RECONCILED	1/31/2024	47.75
46771	188374 ACCOUNTS_PAYA  1 BLE	1/10/2024	DALTON; BRIAN	40055 RECONCILED	1/31/2024	55.73
46764	188375 ACCOUNTS_PAYA 1 BLE	1/10/2024	DELL MARKETING L.P.	40323 RECONCILED	1/31/2024	941.63
46826	188376 ACCOUNTS_PAYA 1 BLE	1/10/2024	DESIGNS BY KING, INC	810420 RECONCILED	1/31/2024	945.00
46748		1/10/2024	DESTINY BRANDENBURG	807004 RECONCILED	1/31/2024	100.00
46810	188378 ACCOUNTS_PAYA 1	1/10/2024	DONUT SHOP	40670 RECONCILED	1/31/2024	83.20

Reference Number Check	Number Type	Date	Name	Vendor # Status	Reconcile Date Void	Date Amount
	BLE					
46793	188379 ACCOUNTS_PAYA BLE	1/10/2024	ENNIS BRITTON CO, LPA	50660 RECONCILED	1/31/2024	\$ 741.00
46807	188380 ACCOUNTS_PAYA BLE	1/10/2024	FERRERO, BUTCH	805418 RECONCILED	1/31/2024	41.80
46798	188381 ACCOUNTS_PAYA BLE	1/10/2024	FOLEY, KRISTA	804186 RECONCILED	1/31/2024	72.51
46763	188382 ACCOUNTS_PAYA BLE	1/10/2024	GORDON FOOD SERVICE	70449 RECONCILED	1/31/2024	14,120.24
46754	188383 ACCOUNTS_PAYA BLE	1/10/2024	GRAINGER	804685 RECONCILED	1/31/2024	827.05
46782	188384 ACCOUNTS_PAYA BLE	1/10/2024	GRALER; MARK	70530 RECONCILED	1/31/2024	163.78
46765	188385 ACCOUNTS_PAYA BLE	1/10/2024	GREENE; CASEY	190500 RECONCILED	1/31/2024	210.43
46825	188386 ACCOUNTS_PAYA BLE	1/10/2024	HAL LEONARD CORPORATION	80055 RECONCILED	1/31/2024	21.63
46803	188387 ACCOUNTS_PAYA BLE	1/10/2024	HAMILTON COUNTY ESC	80138 RECONCILED	1/31/2024	2,730.00
46816	188388 ACCOUNTS_PAYA BLE	1/10/2024	HESTER; SARAH	807427 VOID	1/23/202	4 163.78
46773	188389 ACCOUNTS_PAYA BLE	1/10/2024	HOME DEPOT CREDIT SERVICES	80907 RECONCILED	1/31/2024	598.00
46805	188390 ACCOUNTS_PAYA BLE	1/10/2024	IANNELLI; DAVID	88000 OUTSTANDING		60.48
46757	188391 ACCOUNTS_PAYA BLE	1/10/2024	INTERSTATE BILLING SERVICE INC	805667 RECONCILED	1/31/2024	661.36
46777	188392 ACCOUNTS_PAYA BLE	1/10/2024	J.W. PEPPER & SON INC.	802092 RECONCILED	1/31/2024	1,392.11
46815	188393 ACCOUNTS_PAYA BLE	1/10/2024	JENNIFER LOESCHE	810123 RECONCILED	1/31/2024	8.40
46824	188394 ACCOUNTS_PAYA BLE	1/10/2024	JESSICA BARNUM	810333 RECONCILED	1/31/2024	13.68
46823	188395 ACCOUNTS_PAYA BLE	1/10/2024	KELLY'S MEATS & DELI	806652 RECONCILED	1/31/2024	516.00
46783	188396 ACCOUNTS_PAYA BLE	1/10/2024	KEY BEHAVIOR SERVICES LLC	809982 RECONCILED	1/31/2024	5,043.80
46789	188397 ACCOUNTS_PAYA BLE	1/10/2024	KLETZLY; BETH	110410 RECONCILED	1/31/2024	770.28
46785	188398 ACCOUNTS_PAYA BLE	1/10/2024	KROGER CO.	110545 RECONCILED	1/31/2024	170.58
46749		1/10/2024	KRYSTAL PATERSON	810450 RECONCILED	1/31/2024	140.70
46820	188400 ACCOUNTS_PAYA BLE	1/10/2024	LEBANON AREA CHAMBER	120435 RECONCILED	1/31/2024	275.00

Reference Number C	heck Number Type D	ate Name	Vendor # Status	Reconcile Date Void Date	Amount
46796	188401 ACCOUNTS_PAYA 1/10/20 BLE	24 MODERN OFFICE METHODS	131480 RECONCILED	1/31/2024	\$ 158.00
46799	188402 ACCOUNTS_PAYA 1/10/20 BLE	24 MU TRACK & FIELD	810449 RECONCILED	1/31/2024	400.00
46802	188403 ACCOUNTS_PAYA 1/10/20 BLE	24 MUSSER EXCAVATING	801796 RECONCILED	1/31/2024	1,200.00
46750	188404 ACCOUNTS_PAYA 1/10/20 BLE		808521 RECONCILED	1/31/2024	160.75
46781	188405 ACCOUNTS_PAYA 1/10/20 BLE	OFFICE 360	810289 RECONCILED	1/31/2024	283.20
46758	188406 ACCOUNTS_PAYA 1/10/20 BLE	OHIO CAT	808222 RECONCILED	1/31/2024	432.94
46788	188407 ACCOUNTS_PAYA 1/10/20 BLE	024 OHIO SCHOLAR TRANSPORT	809952 RECONCILED	1/31/2024	41,837.25
46775	188408 ACCOUNTS_PAYA 1/10/20 BLE		50390 OUTSTANDING		3,500.00
46756	188409 ACCOUNTS_PAYA 1/10/20 BLE		160320 RECONCILED	1/31/2024	5,574.23
46790	188410 ACCOUNTS_PAYA 1/10/20 BLE	24 PITNEY BOWES INC.	160438 OUTSTANDING		265.57
46811	188411 ACCOUNTS_PAYA 1/10/20 BLE		160659 OUTSTANDING		30.81
46774	188412 ACCOUNTS_PAYA 1/10/20 BLE		160750 RECONCILED	1/31/2024	2,390.15
46767	188413 ACCOUNTS_PAYA 1/10/20 BLE	24 ROSS LOCAL SCHOOL DISTRICT	802578 OUTSTANDING		200.00
46821	188414 ACCOUNTS_PAYA 1/10/20 BLE		804873 RECONCILED	1/31/2024	465.78
46780	188415 ACCOUNTS_PAYA 1/10/20 BLE	24 RYDALCH; JANIS	180840 RECONCILED	1/31/2024	39.69
46755	188416 ACCOUNTS_PAYA 1/10/20 BLE	24 SOUTHERN OHIO PIZZA INC	808724 RECONCILED	1/31/2024	256.21
46772	188417 ACCOUNTS_PAYA 1/10/20 BLE	24 SOUTHWEST OHIO COUNCIL	808737 RECONCILED	1/31/2024	10,919.00
46753	188418 ACCOUNTS_PAYA 1/10/20 BLE	24 STERLING PAPER COMPANY	191837 RECONCILED	1/31/2024	874.75
46766	188419 ACCOUNTS_PAYA 1/10/20 BLE		807482 RECONCILED	1/31/2024	131.41
46787	188420 ACCOUNTS_PAYA 1/10/20 BLE		20110 RECONCILED	1/31/2024	900.00
46814	188421 ACCOUNTS_PAYA 1/10/20 BLE		809772 RECONCILED	1/31/2024	28.24
46779	188422 ACCOUNTS_PAYA 1/10/20 BLE	24 THE LOCKER ROOM	809440 RECONCILED	1/31/2024	575.00
46822	188423 ACCOUNTS_PAYA 1/10/20		810447 RECONCILED	1/31/2024	470.00

Reference Number Ch	neck Number Type Date	Name	Vendor # Status	Reconcile Date Void Dat	e Amount
	BLE	UNDERGROUND DETECTIVE			
46752	188424 ACCOUNTS_PAYA 1/10/2024 BLE	TOBII DYNAVOX LLC	807724 RECONCILED	1/31/2024	\$ 1,044.90
46778	188425 ACCOUNTS_PAYA 1/10/2024 BLE	TURPIN; LIBBY	611221 RECONCILED	1/31/2024	56.24
46808	188426 ACCOUNTS_PAYA 1/10/2024 BLE	U.S. BANK	50555 RECONCILED	1/31/2024	144.64
46768	188427 ACCOUNTS_PAYA 1/10/2024 BLE	VERIZON WIRELESS	806436 RECONCILED	1/31/2024	1,141.36
46806	188428 ACCOUNTS_PAYA 1/10/2024 BLE	VERTICAL SYSTEMS ELEVATOR	220162 RECONCILED	1/31/2024	212.00
46776	188429 ACCOUNTS_PAYA 1/10/2024 BLE	WARREN COUNTY ESC	230196 RECONCILED	1/31/2024	4,476.00
46812	188430 ACCOUNTS_PAYA 1/10/2024 BLE	WILSON LANGUAGE TRAINING	809633 RECONCILED	1/31/2024	10,419.80
46829	188431 ACCOUNTS_PAYA 1/11/2024 BLE	DUKE ENERGY	30760 RECONCILED	1/31/2024	2,166.20
46828	188432 ACCOUNTS_PAYA 1/11/2024 BLE	THE CITY OF LEBANON	30840 RECONCILED	1/31/2024	58,452.04
46830	188433 ACCOUNTS_PAYA 1/11/2024 BLE	WARREN COUNTY WATER AND SEWER	230597 RECONCILED	1/31/2024	1,676.49
46837	188434 ACCOUNTS_PAYA  1/17/2024 BLE	A BOOK COMPANY, LLC	807922 RECONCILED	1/31/2024	390.68
46848	188435 ACCOUNTS_PAYA 1/17/2024 BLE	Ace Hardware W.C.	802545 RECONCILED	1/31/2024	59.25
46840	188436 ACCOUNTS_PAYA  1/17/2024 BLE	ALCOR SUPPLY COMPANY	809425 RECONCILED	1/31/2024	1,469.50
46833	188437 ACCOUNTS_PAYA 1/17/2024 BLE	AMAZON CAPITAL SERVICES	808695 RECONCILED	1/31/2024	3,194.10
46888	188438 ACCOUNTS_PAYA  1/17/2024 BLE	BEST DRIVE LLC	807700 OUTSTANDING		2,125.50
46881	188439 ACCOUNTS_PAYA 1/17/2024 BLE	BOB PULTE CHEVROLET	160771 RECONCILED	1/31/2024	133.15
46845	188440 ACCOUNTS_PAYA 1/17/2024 BLE	BULK BOOKSTORE	808620 RECONCILED	1/31/2024	255.50
46861	188441 ACCOUNTS_PAYA 1/17/2024 BLE	BUTLER CO. ESC	804648 RECONCILED	1/31/2024	21,464.70
46832	188442 ACCOUNTS_PAYA 1/17/2024 BLE	CAPITAL ONE	220900 RECONCILED	1/31/2024	210.51
46838	188443 ACCOUNTS_PAYA 1/17/2024 BLE	CAROLINA BIOLOGICAL SUPPLY CO.	30187 RECONCILED	1/31/2024	587.08
46885	188444 ACCOUNTS_PAYA 1/17/2024	CBTS	20563 RECONCILED	1/31/2024	34.96

<b>Reference Number</b>	Check Number Type Date	Name	Vendor # Status	Reconcile Date Void Date	Amount
	BLE				
46859	188445 ACCOUNTS_PAYA 1/17/2024 BLE	CINTAS	30810 RECONCILED	1/31/2024	\$ 571.85
46843	188446 ACCOUNTS_PAYA 1/17/2024 BLE	COCA COLA BOTTLING CO.	807475 RECONCILED	1/31/2024	923.49
46860	188447 ACCOUNTS_PAYA  1/17/2024 BLE	COMMERCIAL PARTS & SERVICE	808635 RECONCILED	1/31/2024	4,967.22
46852	188448 ACCOUNTS_PAYA 1/17/2024 BLE	COUSINS CONCERT ATTIRE	807838 RECONCILED	1/31/2024	427.00
46863	188449 ACCOUNTS_PAYA 1/17/2024 BLE	CUMMINS, MELINDA	807424 RECONCILED	1/31/2024	192.44
46836	188450 ACCOUNTS_PAYA 1/17/2024 BLE	DAYTON RELIABLE AIR FILTER	802934 RECONCILED	1/31/2024	3,738.29
46869	188451 ACCOUNTS_PAYA  1/17/2024 BLE	ENSMAN; JENNIFER	806717 VOID	1/23/2024	38.23
46857	188452 ACCOUNTS_PAYA 1/17/2024 BLE	FOLLETT CONTENT SOLUTIONS	809666 RECONCILED	1/31/2024	1,498.07
46851	188453 ACCOUNTS_PAYA  1/17/2024 BLE	GONZALEZ; MICHELLE	809780 RECONCILED	1/31/2024	101.40
46844	188454 ACCOUNTS_PAYA  1/17/2024 BLE	GORDON FOOD SERVICE	70449 RECONCILED	1/31/2024	19,167.18
46850	188455 ACCOUNTS_PAYA 1/17/2024 BLE	HAMILTON COUNTY ESC	80138 RECONCILED	1/31/2024	7,968.44
46887	188456 ACCOUNTS_PAYA  1/17/2024 BLE	HARRISON JR HIGH ATHLETICS	810039 RECONCILED	1/31/2024	275.00
46868	188457 ACCOUNTS_PAYA  1/17/2024 BLE	HAUSER, CYNTHIA	807863 RECONCILED	1/31/2024	46.25
46875	188458 ACCOUNTS_PAYA  1/17/2024 BLE	HERSHEY CREAMERY COMPANY	804945 RECONCILED	1/31/2024	742.80
46839	188459 ACCOUNTS_PAYA  1/17/2024 BLE	HOME DEPOT CREDIT SERVICES	80907 RECONCILED	1/31/2024	125.63
46889	188460 ACCOUNTS_PAYA  1/17/2024 BLE	IBS OF OHIO RIVER VALLEY	804243 RECONCILED	1/31/2024	734.75
46893	188461 ACCOUNTS_PAYA  1/17/2024 BLE	INTERSTATE BILLING SERVICE INC	805667 RECONCILED	1/31/2024	3,199.78
46847	188462 ACCOUNTS_PAYA  1/17/2024 BLE	IXL LEARNING INC	808568 RECONCILED	1/31/2024	2,500.00
46879	188463 ACCOUNTS_PAYA 1/17/2024 BLE	J.W. PEPPER & SON INC.	802092 RECONCILED	1/31/2024	16.00
46873	188464 ACCOUNTS_PAYA 1/17/2024 BLE	JOHNSON, JOSHUA	806873 OUTSTANDING		25.00
46856	188465 ACCOUNTS_PAYA 1/17/2024	JS LANGUAGES	803721 RECONCILED	1/31/2024	703.27

Reference Number	Check Number Type Date	Name	Vendor # Status	Reconcile Date Void Date	Amount
	BLE	LLC			
46865	188466 ACCOUNTS_PAYA  1/17/2024 BLE	JULIAN & GRUBE INC.	805378 RECONCILED	1/31/2024	\$ 2,200.00
46874	188467 ACCOUNTS_PAYA  1/17/2024 BLE	KATHERINE WHEELER	810263 RECONCILED	1/31/2024	420.00
46886	188468 ACCOUNTS_PAYA 1/17/2024 BLE	KEITH PANTLING	809109 RECONCILED	1/31/2024	339.70
46871	188469 ACCOUNTS_PAYA 1/17/2024 BLE	KEY BEHAVIOR SERVICES LLC	809982 RECONCILED	1/31/2024	450.00
46842	188470 ACCOUNTS_PAYA 1/17/2024 BLE	KLOSTERMAN BAKING COMPANY	803558 RECONCILED	1/31/2024	1,629.00
46858	188471 ACCOUNTS_PAYA  1/17/2024 BLE	KOI AUTO PARTS	120430 RECONCILED	1/31/2024	1,662.43
46853	188472 ACCOUNTS_PAYA 1/17/2024 BLE	KROGER CO.	110545 RECONCILED	1/31/2024	59.93
46864	188473 ACCOUNTS_PAYA  1/17/2024 BLE	LINEHAUL HEAVY DUTY LLC	805272 RECONCILED	1/31/2024	1,797.51
46867	188474 ACCOUNTS_PAYA  1/17/2024 BLE	LOWE'S	121095 RECONCILED	1/31/2024	90.04
46890	188475 ACCOUNTS_PAYA 1/17/2024 BLE	MARQUISS, NIKKI	803377 OUTSTANDING		19.68
46883	188476 ACCOUNTS_PAYA  1/17/2024 BLE	MINUTEMAN PRESS	131320 RECONCILED	1/31/2024	594.04
46897	188477 ACCOUNTS_PAYA  1/17/2024 BLE	MODERN LEASING	806608 RECONCILED	1/31/2024	11,799.56
46898	188478 ACCOUNTS_PAYA  1/17/2024 BLE	MODERN MUSIC METHODS	131485 RECONCILED	1/31/2024	772.56
46895	188479 ACCOUNTS_PAYA 1/17/2024 BLE	MODERN OFFICE METHODS	131480 RECONCILED	1/31/2024	83.85
46899	188480 ACCOUNTS_PAYA 1/17/2024 BLE	O.A.S.B.O.	150112 RECONCILED	1/31/2024	425.00
46891	188481 ACCOUNTS_PAYA  1/17/2024 BLE	ODACS, INC.	804161 RECONCILED	1/31/2024	400.00
46894	188482 ACCOUNTS_PAYA 1/17/2024 BLE	OFFICE 360	810289 RECONCILED	1/31/2024	71.24
46892	188483 ACCOUNTS_PAYA  1/17/2024 BLE	PHILLIPS SUPPLY CO.	160320 RECONCILED	1/31/2024	3,875.37
46849	188484 ACCOUNTS_PAYA  1/17/2024 BLE	PILAR JOSEPH	810453 OUTSTANDING		116.20
46900	188485 ACCOUNTS_PAYA 1/17/2024 BLE	PITNEY BOWES GLOBAL FINANCIAL	807881 RECONCILED	1/31/2024	863.73
46896	188486 ACCOUNTS_PAYA  1/17/2024 BLE	REITER DAIRY	809091 RECONCILED	1/31/2024	1,025.36
46855	188487 ACCOUNTS_PAYA 1/17/2024 BLE	ROBERTSON, LORI	807882 RECONCILED	1/31/2024	23.02

Reference Number Ch	neck Number Type	Date Name	Vendor # Status	Reconcile Date Void Date	Amount
46901	188488 ACCOUNTS_PAYA 1/17/2 BLE	024 RUMPKE OF OHIO INC.	804873 RECONCILED	1/31/2024	\$ 1,501.00
46877	188489 ACCOUNTS_PAYA 1/17/2 BLE		809582 RECONCILED	1/31/2024	1,424.96
46831	188490 REFUND 1/18/2		810451 OUTSTANDING		44.35
46882	188491 ACCOUNTS_PAYA  1/17/2 BLE	024 SEEVERS; ISAAC	809438 RECONCILED	1/31/2024	69.01
46854	188492 ACCOUNTS_PAYA 1/17/2 BLE	024 SERSION; ANDREW	809340 RECONCILED	1/31/2024	488.18
46884	188493 ACCOUNTS_PAYA  1/17/2 BLE	024 SHADY LANE QUILTS	810436 RECONCILED	1/31/2024	146.62
46834	188494 ACCOUNTS_PAYA 1/17/2 BLE	024 SOUTHWEST OHIO COUNCIL	808737 RECONCILED	1/31/2024	9,026.90
46835	188495 ACCOUNTS_PAYA 1/17/2 BLE	024 ST. RITA SCHOOL FOR	191940 RECONCILED	1/31/2024	89,320.00
46876	188496 ACCOUNTS_PAYA 1/17/2 BLE		807482 RECONCILED	1/31/2024	190.29
46866	188497 ACCOUNTS_PAYA  1/17/2 BLE	024 TINDERGLOW LLC	809229 OUTSTANDING		2,000.00
46872	188498 ACCOUNTS_PAYA 1/17/2 BLE		200392 RECONCILED	1/31/2024	375.00
46880	188499 ACCOUNTS_PAYA 1/17/2 BLE		50555 RECONCILED	1/31/2024	3,196.32
46846	188500 ACCOUNTS_PAYA 1/17/2 BLE	024 W.R. HACKETT, INC.	804035 RECONCILED	1/31/2024	2,621.10
46841	188501 ACCOUNTS_PAYA  1/17/2 BLE		230196 RECONCILED	1/31/2024	379,163.67
46862	188502 ACCOUNTS_PAYA 1/17/2 BLE	024 WHITNEY; RHONDA	805975 RECONCILED	1/31/2024	20.13
46878	188503 ACCOUNTS_PAYA 1/17/2 BLE		803072 RECONCILED	1/31/2024	26.60
46902	188504 ACCOUNTS_PAYA 1/3/20 BLE	24 LEBANON CITY SCHOOLS	901040 OUTSTANDING		120,400.00
46903	188505 ACCOUNTS_PAYA 1/19/2 BLE	024 WARREN COUNTY ESC	901055 OUTSTANDING		1,366.94
46904	188506 ACCOUNTS_PAYA  1/19/2 BLE	024 TUITION	901090 OUTSTANDING		23,546.81
46906	188507 ACCOUNTS_PAYA 1/19/2 BLE	024 STATE TEACHERS RETIREMENT SYS	901022 OUTSTANDING		193,528.00
46905	188508 PAYROLL 1/19/2		OUTSTANDING		1,674,902.80
46907	188509 ACCOUNTS_PAYA 1/19/2 BLE		901030 OUTSTANDING		62,813.00
46908	188510 ACCOUNTS_PAYA 1/19/2		901041 OUTSTANDING		22,670.48

Reference Number Chec	k Number Type Date	Name	Vendor # Status	Reconcile Date Void Date	Amount
	BLE	PAYROLL/MEDICA RE			
46909	188511 ACCOUNTS_PAYA  1/22/2024 BLE	CHELTENHAM HIGH SCHOOL BPA	810377 OUTSTANDING		\$ 1,250.00
46910	188512 ACCOUNTS_PAYA  1/23/2024 BLE	SWOOSH Insurance Consortium	900005 OUTSTANDING		756,260.45
46911	188513 ACCOUNTS_PAYA  1/23/2024 BLE	METLIFE	900008 OUTSTANDING		37,067.08
46912	188514 ACCOUNTS_PAYA 1/23/2024 BLE	RELIASTAR LIFE INSURANCE CO.	905715 OUTSTANDING		2,245.71
46950	188515 ACCOUNTS_PAYA 1/24/2024 BLE	Ace Hardware W.C.	802545 OUTSTANDING		8.98
46943	188516 ACCOUNTS_PAYA 1/24/2024 BLE	ADAPTIVE TECH SOLUTIONS	810186 OUTSTANDING		107.40
46957	188517 ACCOUNTS_PAYA 1/24/2024 BLE	ALCOR SUPPLY COMPANY	809425 RECONCILED	1/31/2024	920.70
46932	188518 ACCOUNTS_PAYA 1/24/2024 BLE	ALT & WITZIG ENGINEERING, INC	810448 RECONCILED	1/31/2024	4,150.00
46915	188519 ACCOUNTS_PAYA  1/24/2024 BLE	AMAZON CAPITAL SERVICES	808695 OUTSTANDING		5,867.35
46980	188520 ACCOUNTS_PAYA  1/24/2024 BLE	BEAVERCREEK CITY SCHOOL DIST.	20325 OUTSTANDING		200.00
46985	188521 ACCOUNTS_PAYA 1/24/2024 BLE	BIERKAN; MARK	807098 RECONCILED	1/31/2024	850.00
46968	188522 ACCOUNTS_PAYA 1/24/2024 BLE	BOSDELL: EMILY	807346 RECONCILED	1/31/2024	196.05
46944	188523 ACCOUNTS_PAYA 1/24/2024 BLE	BRAIZLEE PRICE	810133 RECONCILED	1/31/2024	450.00
46914	188524 ACCOUNTS_PAYA 1/24/2024 BLE	BSN SPORTS , LLC	20920 RECONCILED	1/31/2024	941.00
46920	188525 ACCOUNTS_PAYA 1/24/2024 BLE	CAPITAL ONE	220900 OUTSTANDING		431.84
46936	188526 ACCOUNTS_PAYA 1/24/2024 BLE	CASE TOWING LLC	30202 OUTSTANDING		200.00
46926	188527 ACCOUNTS_PAYA 1/24/2024 BLE	CDW GOVERNMENT INC.	30015 RECONCILED	1/31/2024	2,755.45
46989	188528 ACCOUNTS_PAYA 1/24/2024 BLE	CHAMBERLIN: PAULA	30470 RECONCILED	1/31/2024	15.40
46937	188529 ACCOUNTS_PAYA 1/24/2024 BLE	CINCINNATI BELL	20566 OUTSTANDING		457.62
46966	188530 ACCOUNTS_PAYA 1/24/2024 BLE	CINCINNATI BELL	802604 OUTSTANDING		453.66

Reference Number Ch	eck Number Type Date	Name	Vendor # Status	Reconcile Date Void Date	Amount
46977	188531 ACCOUNTS_PAYA 1/24/2024 BLE	CINCINNATI BELL	802718 OUTSTANDING		\$ 977.14
46934	188532 ACCOUNTS_PAYA 1/24/2024 BLE	CINCINNATI OCCUPATIONAL THERAPY INSTITUTE	809884 RECONCILED	1/31/2024	252.00
46974	188533 ACCOUNTS_PAYA  1/24/2024 BLE	CINTAS	30810 RECONCILED	1/31/2024	1,698.96
46979	188534 ACCOUNTS_PAYA  1/24/2024 BLE	CORNELL; CAILIN	808019 RECONCILED	1/31/2024	37.00
46978	188535 ACCOUNTS_PAYA 1/24/2024 BLE	COUNTRYSIDE YMCA	31487 OUTSTANDING		1,046.00
46956	188536 ACCOUNTS_PAYA 1/24/2024 BLE	CRAWFORD; TONI	804878 OUTSTANDING		156.00
46924	188537 ACCOUNTS_PAYA 1/24/2024 BLE	CREECH'S	31579 OUTSTANDING		400.00
46967	188538 ACCOUNTS_PAYA 1/24/2024 BLE	DELL MARKETING L.P.	40323 RECONCILED	1/31/2024	232.18
46961	188539 ACCOUNTS_PAYA 1/24/2024 BLE	DINSMORE AND SHOHL LLP	806462 RECONCILED	1/31/2024	250.00
46919	188540 ACCOUNTS_PAYA 1/24/2024 BLE	DUKE ENERGY	30760 OUTSTANDING		4,982.59
46964	188541 ACCOUNTS_PAYA 1/24/2024 BLE	EMILY BARNHIZER	804181 OUTSTANDING		90.73
46960	188542 ACCOUNTS_PAYA 1/24/2024 BLE	FIRST ADVANTAGE TAX	807093 RECONCILED	1/31/2024	240.00
46949	188543 ACCOUNTS_PAYA 1/24/2024 BLE	FLAG STORE USA	810413 OUTSTANDING		61.00
46990	188544 ACCOUNTS_PAYA 1/24/2024 BLE	FRANZ; CLIFTON	802828 OUTSTANDING		24.26
46984	188545 ACCOUNTS_PAYA 1/24/2024 BLE	GLIATTI, MICHAEL	804922 OUTSTANDING		120.00
46946	188546 ACCOUNTS_PAYA 1/24/2024 BLE	GORDON FOOD SERVICE	70449 OUTSTANDING		24,722.99
46973	188547 ACCOUNTS_PAYA 1/24/2024 BLE	HAL LEONARD CORPORATION	80055 RECONCILED	1/31/2024	167.29
46938	188548 ACCOUNTS_PAYA 1/24/2024 BLE	HAUER MUSIC	807434 OUTSTANDING		78.60
46971	188549 ACCOUNTS_PAYA 1/24/2024 BLE	HENCEY; ALISSA	150355 OUTSTANDING		850.00
46941	188550 ACCOUNTS_PAYA 1/24/2024 BLE	HESTER; SARAH	807427 OUTSTANDING		20.66
46958	188551 ACCOUNTS_PAYA 1/24/2024 BLE	HOBART SERVICE	80813 OUTSTANDING		477.00
46916	188552 ACCOUNTS_PAYA 1/24/2024 BLE	HOME DEPOT CREDIT SERVICES	80907 OUTSTANDING		555.10
46918	188553 ACCOUNTS_PAYA 1/24/2024	IGS VENTURES,	810167 OUTSTANDING		7,305.66

<b>Reference Number</b>	Check Number Type	Date Name	Vendor # Status	Reconcile Date	Void Date Amount
	BLE	INC			
46922	188554 ACCOUNTS_PAYA 1/2 BLE	4/2024 INTERSTATE BILLING SERVIC INC	805667 RECONCILED CE	1/31/2024	\$ 1,498.20
46942	188555 ACCOUNTS_PAYA 1/2 BLE		802092 RECONCILED	1/31/2024	105.99
46987	188556 REFUND 1/2	4/2024 KELLEY LAURENS	810073 OUTSTANDING		102.75
46923	188557 ACCOUNTS_PAYA  1/2 BLE	4/2024 KESSLER; KARL	808797 OUTSTANDING		270.00
46982	188558 ACCOUNTS_PAYA  1/2 BLE	4/2024 KEY BEHAVIOR SERVICES LLC	809982 RECONCILED	1/31/2024	10,258.26
46929	188559 ACCOUNTS_PAYA  1/2 BLE	4/2024 KLOSTERMAN BAKING COMPANY	803558 RECONCILED	1/31/2024	1,490.45
46983	188560 ACCOUNTS_PAYA  1/2 BLE		110442 RECONCILED N	1/31/2024	375.00
46951	188561 ACCOUNTS_PAYA 1/2 BLE		110545 RECONCILED	1/31/2024	24.45
46939	188562 ACCOUNTS_PAYA  1/2 BLE	4/2024 LAKOTA LOCAL SCHOOL DISTRICT	120445 OUTSTANDING		1,222.00
46954	188563 ACCOUNTS_PAYA  1/2 BLE		802457 OUTSTANDING		405.00
46965	188564 ACCOUNTS_PAYA  1/2 BLE	4/2024 LOWE'S	121095 OUTSTANDING		637.28
46972	188565 ACCOUNTS_PAYA  1/2 BLE	4/2024 MARENEM INC	809994 RECONCILED	1/31/2024	52.25
46970	188566 ACCOUNTS_PAYA  1/2 BLE	4/2024 MAXIM HEALTHCARE	805953 RECONCILED	1/31/2024	3,640.00
46925	188567 ACCOUNTS_PAYA  1/2 BLE	4/2024 MCHALE, ERYN	807451 RECONCILED	1/31/2024	520.00
46988	188568 ACCOUNTS_PAYA  1/2 BLE	4/2024 MODERN LEASING	806608 OUTSTANDING		11,799.56
46953	188569 ACCOUNTS_PAYA  1/2 BLE	4/2024 MODERN OFFIC METHODS	E 131480 RECONCILED	1/31/2024	642.85
46917	188570 ACCOUNTS_PAYA  1/2 BLE	4/2024 NCS PEARSON INC.	801930 RECONCILED	1/31/2024	275.00
46931	188571 ACCOUNTS_PAYA  1/2 BLE		150112 OUTSTANDING		425.00
46955	188572 ACCOUNTS_PAYA 1/2 BLE	4/2024 OFFICE 360	810289 RECONCILED	1/31/2024	16.84
46948	188573 ACCOUNTS_PAYA 1/2 BLE	4/2024 OHIO NEWSPAPERS INC.	809233 RECONCILED	1/31/2024	103.68
46930	188574 ACCOUNTS_PAYA  1/2 BLE		802132 OUTSTANDING		1,250.00

Reference Number Check	Number Type D	ate Name	Vendor # Status	Reconcile Date Void Date	Amount
46976	188575 ACCOUNTS_PAYA  1/24/20 BLE	24 PETROCHOICE OHIO	804199 OUTSTANDING		\$ 3,378.80
46913	188576 ACCOUNTS_PAYA 1/24/20 BLE		160320 RECONCILED	1/31/2024	1,223.62
46933	188577 ACCOUNTS_PAYA 1/24/20 BLE		807187 OUTSTANDING		1,225.00
46927	188578 ACCOUNTS_PAYA 1/24/20 BLE		809091 OUTSTANDING		2,004.18
46940	188579 ACCOUNTS_PAYA 1/24/20 BLE	24 SAUNDERS ENTERTAINMENT	810295 OUTSTANDING		1,200.00
46963	188580 ACCOUNTS_PAYA 1/24/20 BLE		140041 RECONCILED	1/31/2024	190.14
46928	188581 ACCOUNTS_PAYA 1/24/20 BLE		190388 RECONCILED	1/31/2024	104.10
46945	188582 ACCOUNTS_PAYA 1/24/20 BLE		810398 OUTSTANDING		250.00
46969	188583 ACCOUNTS_PAYA 1/24/20 BLE		809340 RECONCILED	1/31/2024	125.00
46975	188584 ACCOUNTS_PAYA 1/24/20 BLE		191611 RECONCILED	1/31/2024	68.05
46935	188585 ACCOUNTS_PAYA 1/24/20 BLE		804156 RECONCILED	1/31/2024	1,248.00
46921	188586 ACCOUNTS_PAYA  1/24/20 BLE		807482 RECONCILED	1/31/2024	314.66
46981	188587 ACCOUNTS_PAYA 1/24/20 BLE		809697 RECONCILED	1/31/2024	100.00
46952	188588 ACCOUNTS_PAYA 1/24/20 BLE	24 W.R. HACKETT, INC.	804035 RECONCILED	1/31/2024	1,584.10
46962	188589 ACCOUNTS_PAYA 1/24/20 BLE		230070 RECONCILED	1/31/2024	64.41
46986	188590 ACCOUNTS_PAYA 1/24/20 BLE		560286 OUTSTANDING		540.00
46959	188591 ACCOUNTS_PAYA 1/24/20 BLE	24 WORLD FUEL SERVICES INC.	809664 RECONCILED	1/31/2024	1,310.28
46991	188592 ACCOUNTS_PAYA 1/25/20 BLE		50555 RECONCILED	1/31/2024	4,183.00
46992	188593 ACCOUNTS_PAYA 1/18/20 BLE	24 LEBANON CITY SCHOOLS	901040 OUTSTANDING		23.31
46993	188594 ACCOUNTS_PAYA 1/24/20 BLE		901022 OUTSTANDING		14,253.93
46994	188595 ACCOUNTS_PAYA 1/24/20 BLE		901030 OUTSTANDING		2,463.22
46995	188596 ACCOUNTS_PAYA 1/18/20 BLE		901040 OUTSTANDING		800.00

<b>Reference Number</b>	Check Number Type	Date	Name	Vendor # Status	Reconcile Date Void Date Amount
46870	188597 ACCOUNTS_PAYA BLE	1/17/2024	LEBANON CITY SCHOOLS	901040 OUTSTANDING	\$ 80.24
46728	188598 ACCOUNTS_PAYA BLE	1/3/2024	LEBANON CITY SCHOOLS	901040 OUTSTANDING	679.22
46996	188599 ACCOUNTS_PAYA BLE	1/29/2024	OHIO BWC	150150 OUTSTANDING	10.00
47025	188600 ACCOUNTS_PAYA BLE	1/31/2024	Ace Hardware W.C.	802545 OUTSTANDING	101.07
47022	188601 ACCOUNTS_PAYA BLE	1/31/2024	ALCOR SUPPLY COMPANY	809425 OUTSTANDING	2,276.55
47006	188602 ACCOUNTS_PAYA BLE	1/31/2024	AMAZON CAPITAL SERVICES	808695 OUTSTANDING	1,487.77
47067	188603 ACCOUNTS_PAYA BLE	1/31/2024	AMERICAN AED	810055 OUTSTANDING	175.00
47062	188604 ACCOUNTS_PAYA BLE	1/31/2024	BALLOON WORKS	805458 OUTSTANDING	2,912.00
46997	188605 REFUND	1/31/2024	Beckman; Charles/Heather	808590 OUTSTANDING	145.40
47069	188606 ACCOUNTS_PAYA BLE	1/31/2024	BEST DRIVE LLC	807700 OUTSTANDING	2,495.00
47092	188607 ACCOUNTS_PAYA BLE	1/31/2024	BRAIZLEE PRICE	810133 OUTSTANDING	325.00
47041	188608 ACCOUNTS_PAYA BLE	1/31/2024	BRICKER GRAYDON LLP	810148 OUTSTANDING	1,364.50
47011	188609 ACCOUNTS_PAYA BLE	1/31/2024	BSN SPORTS , LLC	20920 OUTSTANDING	831.60
47023	188610 ACCOUNTS_PAYA BLE	1/31/2024	CAPITAL ONE	220900 OUTSTANDING	898.45
47008	188611 ACCOUNTS_PAYA BLE	1/31/2024	CDW GOVERNMENT INC.	30015 OUTSTANDING	863.57
47089	188612 ACCOUNTS_PAYA BLE	1/31/2024	CENTERVILLE HIGH SCHOOL	30303 OUTSTANDING	125.00
47036	188613 ACCOUNTS_PAYA BLE	1/31/2024	CINTAS	30810 OUTSTANDING	343.11
47057	188614 ACCOUNTS_PAYA BLE	1/31/2024	COCA COLA BOTTLING CO.	807475 OUTSTANDING	2,048.74
47080	188615 ACCOUNTS_PAYA BLE	1/31/2024	COLONIAL OIL INDUSTRIES, INC.	809583 OUTSTANDING	43,756.68
47087	188616 ACCOUNTS_PAYA BLE	1/31/2024	COMMERCIAL PARTS & SERVICE	808635 OUTSTANDING	102.00
47097	188617 ACCOUNTS_PAYA BLE	1/31/2024	CONNER; LAURA	130074 OUTSTANDING	95.53
47093	188618 ACCOUNTS_PAYA BLE	1/31/2024	COUNTRYSIDE YMCA	31487 OUTSTANDING	1,371.60

Reference Number	Check Number Type Date	Name	Vendor # Status	Reconcile Date Void Date Amount
47014	188619 ACCOUNTS_PAYA  1/31/2024 BLE	CP-DBS, LLC	810145 OUTSTANDING	\$ 4,550.00
47000	188620 ACCOUNTS_PAYA 1/31/2024 BLE	CRAWFORD; TONI	804878 OUTSTANDING	107.00
47095	188621 ACCOUNTS_PAYA 1/31/2024 BLE	CREECH'S	31579 OUTSTANDING	1,110.00
47063	188622 ACCOUNTS_PAYA 1/31/2024 BLE	CULLIGAN OF FAIRBORN	31760 OUTSTANDING	286.50
47010	188623 ACCOUNTS_PAYA 1/31/2024 BLE	DELL MARKETING L.P.	40323 OUTSTANDING	509.95
47027	188624 ACCOUNTS_PAYA  1/31/2024 BLE	DONUT SHOP	40670 OUTSTANDING	30.00
47060	188625 ACCOUNTS_PAYA 1/31/2024 BLE	EASTERN LANES	803962 OUTSTANDING	7,000.00
47070	188626 ACCOUNTS_PAYA 1/31/2024 BLE	EDMENTUM, INC.	806217 OUTSTANDING	381.25
47028	188627 ACCOUNTS_PAYA 1/31/2024 BLE	ELITAIRE LLC	810259 OUTSTANDING	775.00
47007	188628 ACCOUNTS_PAYA 1/31/2024 BLE	ELIZABETH ROEHL	810251 OUTSTANDING	31.05
47001	188629 ACCOUNTS_PAYA 1/31/2024 BLE	ENABLING DEVICES	802151 OUTSTANDING	1,025.65
47068	188630 ACCOUNTS_PAYA 1/31/2024 BLE	ENSMAN; JENNIFER	806717 OUTSTANDING	5.82
47030	188631 ACCOUNTS_PAYA 1/31/2024 BLE	ERIC ARMIN INC.	803950 OUTSTANDING	250.20
47078	188632 ACCOUNTS_PAYA 1/31/2024 BLE	FLOWERS FROM THE RAFTERS	807735 OUTSTANDING	117.00
47005	188633 ACCOUNTS_PAYA  1/31/2024 BLE	FOLEY, KRISTA	804186 OUTSTANDING	8.56
47088	188634 ACCOUNTS_PAYA  1/31/2024 BLE	GIBBS SMITH EDUCATION	70267 OUTSTANDING	712.15
47054	188635 ACCOUNTS_PAYA  1/31/2024 BLE	GLIATTI, MICHAEL	804922 OUTSTANDING	140.00
47021	188636 ACCOUNTS_PAYA  1/31/2024 BLE	GORDON FOOD SERVICE	70449 OUTSTANDING	24,682.71
47026	188637 ACCOUNTS_PAYA  1/31/2024 BLE	GRALER; MARK	70530 OUTSTANDING	11.59
47094	188638 ACCOUNTS_PAYA  1/31/2024 BLE	HENRY SCHEIN INC.	801880 OUTSTANDING	218.24
47045	188639 ACCOUNTS_PAYA 1/31/2024 BLE	HERSHEY CREAMERY COMPANY	804945 OUTSTANDING	651.12
47075	188640 ACCOUNTS_PAYA 1/31/2024 BLE	HOLTKAMP; MAGGIE	808338 OUTSTANDING	25.15
47040	188641 ACCOUNTS_PAYA 1/31/2024 BLE	HOME DEPOT CREDIT SERVICES	80907 OUTSTANDING	405.35

Reference Number C	heck Number Type Date	Name	Vendor # Status	Reconcile Date Void Date Amount
47016	188642 ACCOUNTS_PAYA 1/31/2024 BLE	HTG	807157 OUTSTANDING	\$ 1,726.88
47065	188643 ACCOUNTS_PAYA 1/31/2024 BLE	IBS OF OHIO RIVER VALLEY	804243 OUTSTANDING	1,175.60
46999	188644 ACCOUNTS_PAYA  1/31/2024 BLE	IGS VENTURES, INC	810167 OUTSTANDING	5,711.03
47071	188645 ACCOUNTS_PAYA 1/31/2024 BLE	ILLINOIS DIGITAL EDUCATORS ALLIANCE	810445 OUTSTANDING	349.00
47029	188646 ACCOUNTS_PAYA  1/31/2024 BLE	INTERSTATE BILLING SERVICE INC	805667 OUTSTANDING	2,325.72
47034	188647 ACCOUNTS_PAYA  1/31/2024 BLE	J.W. PEPPER & SON INC.	802092 OUTSTANDING	41.80
47073	188648 ACCOUNTS_PAYA  1/31/2024 BLE	JENNIFER LOESCHE	810123 OUTSTANDING	14.36
47077	188649 ACCOUNTS_PAYA  1/31/2024 BLE	JETER SYSTEMS	807633 OUTSTANDING	801.00
47082	188650 ACCOUNTS_PAYA  1/31/2024 BLE	KESSLER; KARL	808797 OUTSTANDING	120.00
47055	188651 ACCOUNTS_PAYA 1/31/2024 BLE	KEY BEHAVIOR SERVICES LLC	809982 OUTSTANDING	3,478.90
47044	188652 ACCOUNTS_PAYA 1/31/2024 BLE	KLOSTERMAN BAKING COMPANY	803558 OUTSTANDING	770.87
47076	188653 ACCOUNTS_PAYA 1/31/2024 BLE	KOCH REFRIGERATION CO.	110442 OUTSTANDING	352.50
47058	188654 ACCOUNTS_PAYA  1/31/2024 BLE	KOENIG EQUIPMENT	808194 OUTSTANDING	255.60
47019	188655 ACCOUNTS_PAYA  1/31/2024 BLE	KOI AUTO PARTS	120430 OUTSTANDING	1,140.24
47002	188656 ACCOUNTS_PAYA  1/31/2024 BLE	KROGER CO.	110545 OUTSTANDING	440.73
47085	188657 ACCOUNTS_PAYA 1/31/2024 BLE	LEGEND WEB WORKS LLC	806464 OUTSTANDING	2,000.00
47047	188658 ACCOUNTS_PAYA 1/31/2024 BLE	LOWE'S	121095 OUTSTANDING	28.46
47042	188659 ACCOUNTS_PAYA 1/31/2024 BLE	LUNT SOLAR SYSTEMS LLC	810386 OUTSTANDING	3,971.43
47018	188660 ACCOUNTS_PAYA 1/31/2024 BLE	MCCORMICK'S GROUP LLC	808516 OUTSTANDING	1,637.09
47015	188661 ACCOUNTS_PAYA 1/31/2024 BLE	MCGOWAN; MARY ELLEN	160268 OUTSTANDING	60.00
47043	188662 ACCOUNTS_PAYA 1/31/2024 BLE	MIAMI COUNTY ESC	807526 OUTSTANDING	150.00
47053	188663 ACCOUNTS_PAYA 1/31/2024 BLE	MONTGOMERY COUNTY	131520 OUTSTANDING	34,994.38

Reference Number C	heck Number Type Date	Name	Vendor # Status	Reconcile Date Void Date Amount
47013	188664 ACCOUNTS_PAYA  1/31/2024 BLE	MULTI-HEALTH SYSTEMS INC.	131047 OUTSTANDING	\$ 450.00
47046	188665 ACCOUNTS_PAYA 1/31/2024 BLE	NCS PEARSON, INC.	191745 OUTSTANDING	114.00
47059	188666 ACCOUNTS_PAYA 1/31/2024 BLE	NEARPOD INC	807559 OUTSTANDING	3,600.80
47091	188667 ACCOUNTS_PAYA 1/31/2024 BLE	NOVO PRINT USA INC.	808723 OUTSTANDING	495.00
47086	188668 ACCOUNTS_PAYA 1/31/2024 BLE	O'REILLY AUTO PARTS	808521 OUTSTANDING	168.37
47024	188669 ACCOUNTS_PAYA 1/31/2024 BLE	OFFICE 360	810289 OUTSTANDING	133.60
47035	188670 ACCOUNTS_PAYA 1/31/2024 BLE	OFFICE H2O, LLC	810313 OUTSTANDING	960.00
47079	188671 ACCOUNTS_PAYA 1/31/2024 BLE	OHIO CAT	808222 OUTSTANDING	578.81
47009	188672 ACCOUNTS_PAYA 1/31/2024 BLE	ONE STOP PRINTING	150447 OUTSTANDING	880.00
46998	188673 ACCOUNTS_PAYA 1/31/2024 BLE	OTC BRANDS INC.	150457 OUTSTANDING	206.07
47038	188674 ACCOUNTS_PAYA 1/31/2024 BLE	PALMER; LORI	160043 OUTSTANDING	37.51
47032	188675 ACCOUNTS_PAYA  1/31/2024 BLE	PHILLIPS SUPPLY CO.	160320 OUTSTANDING	5,634.00
47074	188676 ACCOUNTS_PAYA 1/31/2024 BLE	PRIEST; KATHLEEN	160659 OUTSTANDING	35.09
47064	188677 ACCOUNTS_PAYA  1/31/2024 BLE	RAUCK; JOHN	180136 OUTSTANDING	46.25
47096	188678 ACCOUNTS_PAYA  1/31/2024 BLE	REBER, KIM	806648 OUTSTANDING	23.08
47003	188679 ACCOUNTS_PAYA  1/31/2024 BLE	REITER DAIRY	809091 OUTSTANDING	2,313.98
47083	188680 ACCOUNTS_PAYA 1/31/2024 BLE	ROBERT REYNOLDS	809929 OUTSTANDING	104.98
47037	188681 ACCOUNTS_PAYA  1/31/2024 BLE	RUMPKE OF OHIO INC.	804873 OUTSTANDING	5,445.71
47039	188682 ACCOUNTS_PAYA 1/31/2024 BLE	S&S SCHOOL BUS SEATS AND PARTS	809582 OUTSTANDING	7,182.69
47051	188683 ACCOUNTS_PAYA  1/31/2024 BLE	SAFETY-KLEEN SYSTEMS INC.	804198 OUTSTANDING	801.72
47072	188684 ACCOUNTS_PAYA 1/31/2024 BLE	SCHOOL HEALTH CORPORATION	190388 OUTSTANDING	26.00
47048	188685 ACCOUNTS_PAYA 1/31/2024 BLE	SCOTT BARNHIZER	810398 OUTSTANDING	200.00
47056	188686 ACCOUNTS_PAYA 1/31/2024 BLE	SEEVERS; ISAAC	809438 OUTSTANDING	252.16
47061	188687 ACCOUNTS_PAYA 1/31/2024	SILCO FIRE &	191013 OUTSTANDING	1,291.75

## **Disbursement Summary Report**

<b>Reference Number</b>	Check Number Type	Date	Name	Vendor #	Status	Reconcile Date Ve	oid Date Amount
	BLE		SECURITY				
47004	188688 ACCOUNTS_PAYA 1 BLE	/31/2024	SOUTHWEST OHIO COUNCIL	808737 OUT	STANDING		\$ 433.60
47081	188689 ACCOUNTS_PAYA 1 BLE	/31/2024	STAPLES BUSINESS ADVANTAGE	804156 OUT	STANDING		41.03
47017	188690 ACCOUNTS_PAYA 1 BLE	/31/2024	STOERMER- ANDERSON INC	191920 OUT	STANDING		19,750.00
47084	188691 ACCOUNTS_PAYA 1 BLE	/31/2024	TAYLOR BROTHERS DOOR LOCK LLC	809954 OUT	STANDING		492.95
47090	188692 ACCOUNTS_PAYA 1 BLE	/31/2024	THE CITY OF LEBANON	30841 OUT	STANDING		2,265.00
47033	188693 ACCOUNTS_PAYA 1 BLE	/31/2024	TOBII DYNAVOX LLC	807724 OUT	STANDING		24.90
47031	188694 ACCOUNTS_PAYA 1 BLE	/31/2024	TROPHY AWARDS	200559 OUT	STANDING		136.67
47050	188695 ACCOUNTS_PAYA 1 BLE	/31/2024	U.S. BANK	50555 OUT	STANDING		1,256.55
47052	188696 ACCOUNTS_PAYA 1 BLE	/31/2024	W.R. HACKETT, INC.	804035 OUT	STANDING		4,129.75
47020	188697 ACCOUNTS_PAYA 1 BLE	/31/2024	WALT LUTI TIRE INC.	230070 OUT	STANDING		252.30
47066	188698 ACCOUNTS_PAYA 1 BLE	/31/2024	WARREN COUNTY PARK DIST*	807730 OUT	STANDING		1,020.00
47012	188699 ACCOUNTS_PAYA 1 BLE	/31/2024	WILSON LANGUAGE TRAINING	809633 OUT	STANDING		119.88
47049	188700 ACCOUNTS_PAYA 1 BLE	/31/2024	WILSON; ROBERT	560286 OUT	STANDING		380.00
47099	188702 ACCOUNTS_PAYA 1 BLE	/25/2024	OHIO BWC	150150 OUT	STANDING		5,998.00
47100	188703 ACCOUNTS_PAYA 1 BLE	/31/2024	LEBANON CITIZENS	901035 OUT	STANDING		296.80
47102	188704 ACCOUNTS_PAYA 1 BLE	/31/2024	Robert W. Baird and Co.	901021 OUT	STANDING		290.73
47103	188705 ACCOUNTS_PAYA 1 BLE	/31/2024	LEBANON CITY SCHOOLS	901040 OUT	STANDING		1,118.80
47104	188706 ACCOUNTS_PAYA 1 BLE	/23/2024	LEBANON CITY SCHOOLS	901040 OUT	STANDING		6.41
Grand Total							\$ 6 231 920 95

**Grand Total** 

\$ 6,231,920.95

#### Lebanon City School District Bank Reconciliation January 31, 2024

#### BANK ACCOUNTS

LCNB - OPERATING ACCOUNT CHANGE FUNDS	\$3,701,518.39 \$60.00 \$13,015.06	
DRAGONFLY START UP DEPOSIT	\$13,015.06	
INVESTMENT ACCOUNTS		
STAR OHIO - GENERAL (33648)	\$7,157,387.10	
STAR OHIO - BOND RETIREMENT (33540)	\$141,957.33	
STAR OHIO - CAPITAL PROJECTS (34814)	\$553,745.59	
STAR OHIO - EXPENDABLE TRUST SCHOLARSHIPS (68988)	\$173,437.61	
STAR OHIO - NONEXPENDABLE TRUST SCHOLARSHIPS (68979)	\$130,492.63	
STAR OHIO - CONSTRUCTION RETAINAGE (76921)	\$6,859.51	
RED TREE INVESTMENT FUND	\$2,341,659.15	
HUNTINGTON MONEY MARKET - 1041007845	\$4,526,396.65	
HUNTINGTON MONEY MARKET - 1041010751	\$103,970.81	
HUNTINGTON - 0242	\$1,141,601.31	
HUNTINGTON - 0242 HUNTINGTON - MONEY MARKET GENERAL ACCOUNT (HCS021663) (NetXInvestor)	\$21,654.25	
HUNTINGTON - MONET MARKET GENERAL ACCOUNT (HOUSELING) (HOUSELING)	\$712.25	
HUNTINGTON - HCS 02009 (NetXinvestor)	\$18,157,296.77	
HUNTINGTON - HCS 020103 (NetXinvesion)		
TOTAL	\$38,171,764.41	
OUTSTANDING CHECKS		
O/S CHECKS - LCNB OPERATING	(\$361,634.32)	
BANK ADJUSTMENTS		
LCNB PAYROLL BANK ACCT - INTEREST TO BE TRANSFERRED TO OPERATING ACCT	4.01	
DEPOSITS IN TRANSIT Account Analysis Charge from Payroll (January)	(\$68.28)	
ADJUSTED BANK BALANCE	\$37,810,065.82	
BOOK BALANCE / ADJUSTMENTS		
BOOK BALANCE	37,810,152.32	0.00
Receipt #126106 posted, not deposited	(\$86.50)	
ADJUSTED BOOK BALANCE	\$37,810,065.82	
	Ţ	
	▼	
TIES TO FUND BALANCE ON CAS	H SUMMARY REPORT	
JC		

Reviewed By. Karen Envin Date: 2/15/24

# Lebanon City School District Payroll Reconciliation January 31, 2024

LCNB Payroll Account - Current Balance	88,436.98
Outstanding Checks	
O/S Checks - LCNB Payroll	(88,501.25)
Deposits in Transit	
Transfer from Operating Account to Cover Account Analysis Charge (December)	68.28
Adjusted Bank Balance	4.01
Adjustments	
Interest for January	(4.01)

Adjusted Balance (0.00)

Reconciliation Reviewed By: Kaun Errin

#### Lebanon City School District Investment Report For the Month Ending January 31, 2024

					Yield				
			Coupon	Maturity	Purchase	to	Days to	Market	
Туре	Issuer	Cost	Rate	Date	Date	Maturity	Maturity	Value	
		<1.000 < <b>5</b>	0.050/	2/2/2024	5/24/2021	0.000		<i>(</i> ) <i>( ( ( ( ( ( ( ( ( (</i>	
FHLB Note (3130ALSG0)	Red Tree Investments	64,909.65	0.25%	3/8/2024	5/24/2021	0.30%	37	64,662.98	
FHLB Note (313ATUQ8)	Red Tree Investments	99,856.00	4.88%	3/8/2024	12/28/2022	1.13%	37	99,938.14	
FHLB Note (3130APH65)	Red Tree Investments	105,000.00	0.61%	10/25/2024	10/25/2021	0.61%	268	101,706.60	
FHLB Note (3130APQ81)	Red Tree Investments	100,000.00	1.00%	11/8/2024	11/8/2021	2.89%	282	97,005.96	
FHLM Note (3134GWZV1)	Red Tree Investments	95,000.00	0.65%	10/22/2025	10/23/2020	0.65%	630	88,942.12	
FHLM Note (3133EPBJ3)	Red Tree Investments	99,568.00	4.53%	2/23/2026	2/23/2023	2.77%	754	100,343.54	
FHLM Note (3130AYCR5)	Red Tree Investments	100,000.00	5.50%	1/22/2027	1/22/2024	2.71%	1,087	100,027.10	
FHLM Note (3134GYUN0)	Red Tree Investments	110,000.00	5.65%	6/28/2027	6/28/2023	3.53%	1,244	109,708.80	
FHLM Note (3130AXVK1)	Red Tree Investments	100,000.00	5.87%	12/14/2028	12/14/2023	4.23%	1,779	99,907.87	
FHLB Note (3130ALKB9)	Red Tree Investments	90,000.00	0.75%	3/17/2026	3/17/2021	1.09%	776	84,870.47	
US Treasury Note (9128283P3)	Red Tree Investments	78,968.75	2.25%	12/31/2024	4/21/2022	2.75%	335	78,212.50	
US Treasury Note (91282CJR3)	Red Tree Investments	98,753.91	4.03%	12/31/2028	1/19/2024	4.43%	1,796	99,367.19	
Certificate of Deposit (15131XFF9)	Red Tree Investments	99,900.00	4.55%	1/31/2025	1/31/2023	1.89%	366	99,681.51	
Certificate of Deposit (856285TF8)	Red Tree Investments	247,132.00	1.60%	4/29/2025	4/29/2020	4.80%	454	238,613.70	
Commerical Paper (78009ACK8)	Red Tree Investments	110,309.53	0.00%	3/19/2024	6/27/2023	5.75%	48	114,176.25	
Commerical Paper (89119ACR7)	Red Tree Investments	105,404.75	0.00%	3/25/2024	6/29/2023	5.81%	54	109,119.01	
Commerical Paper (63873JEH9)	Red Tree Investments	105,424.06	0.00%	5/17/2024	8/25/2023	5.08%	107	108,261.89	
Commerical Paper (06054NF48)	Red Tree Investments	110,575.38	0.00%	6/4/2024	10/5/2023	5.93%	125	112,869.74	
Commerical Paper (60689FF78)	Red Tree Investments	111,673.94	0.00%	6/7/2024	11/30/2023	5.64%	128	112,850.07	
Commerical Paper (06367JHW5)	Red Tree Investments	110,342.50	0.00%	8/30/2024	12/4/2023	5.63%	212	111,573.69	
Commerical Paper (89233GK47)	Red Tree Investments	106,004.52	0.00%	10/4/2024	1/17/2024	0.66%	247	106,228.87	
Money Market (USBMMF)	Red Tree Investments	8,447.69	0.01%	1/31/2024	1/30/2024	2.83%	-	92,836.16	
Money Market	Star Ohio General Fund	7,157,387.10	0.15%	1/31/2024	1/30/2024	0.15%	-	7,157,387.10	
Money Market	Star Ohio Bond Retirement	141,957.33	0.15%	1/31/2024	1/30/2024	0.15%	-	141,957.33	
Money Market	Star Ohio Capital Projects	553,745.59	0.15%	1/31/2024	1/30/2024	0.15%	-	553,745.59	
Money Market	Star Ohio Expendable Trust Scholarships	173,437.61	0.15%	1/31/2024	1/30/2024	0.15%	-	173,437.61	
Money Market	Star Ohio Nonexpendable Trust Scholarships	130,492.63	0.15%	1/31/2024	1/30/2024	0.15%	-	130,492.63	
Money Market	Star Ohio Contruction Retainage	6,859.51	0.15%	1/31/2024	1/30/2024	0.15%	-	6,859.51	
MMAX (1041010751)	Huntington National Bank	99,439.02	0.02%	1/31/2024	1/30/2024	0.02%	-	103,970.81	
MMAX (1041007845)	Huntington National Bank	4,329,104.09	0.02%	1/31/2024	1/30/2024	0.02%	-	4,526,396.65	
Money Market (HCS-020103)	Huntington National Bank	331,308.06	0.03%	1/31/2024	1/30/2024	0.03%		54,578.31	
Commercial Paper	Huntington National Bank	10,506,360.14	0.00%	various	various	0.00%		11,564,475.00	
Certificates of Deposit	Huntington National Bank	1,750,000.00	various	various	various	various	_	1,758,360.00	
FHLB Bond (3130ALRR7)	Huntington National Bank	1,000,000.00	1.00%	1/15/2026	10/28/2021	1.00%	715	936,480.00	
FHLB Consolidated Bond (3130APHG3)	Huntington National Bank	998,846.85	0.61%	9/26/2024	10/26/2021	0.61%	239	972,140.00	
FHLB Consolidated Bond (3130APJZ9)	Huntington National Bank	1,000,000.00	1.20%	10/28/2026	10/28/2021	1.20%	1,001	919,760.00	
FHLB Consolidated Bond (3130APKH7)	Huntington National Bank	1,000,000.00	0.70%	10/28/2020	10/28/2021	0.70%	271	968,800.00	
FHLB Consolidated Bond (3130APK38)	Huntington National Bank	1,000,000.00	0.88%	6/27/2025	10/27/2021	0.88%	513	952,520.00	
Money Market (HCS-020095)	Huntington National Bank	669.62	0.01%	1/31/2024	1/30/2024	0.001%	-	712.25	
Money Market (HCS-020093) Money Market (HCS-021663)	Huntington National Bank	20,358.57	0.01%	1/31/2024	1/30/2024	0.01%	-	21,654.25	
woney warket (IICS-021003)	Hundington National Dalik	20,338.37	0.01%	1/31/2024	1/30/2024	0.01%	-	21,034.23	
Total Portfolio		\$32,457,237						\$33,274,631	
		ψ52, τ51,231	=				=	φ <i>33,21</i> <del>τ</del> ,031	

#### Lebanon City School District Interest Income for Month Ending January 31, 2024

Fund Name	Fund Number		Fund Balance	% of Total Fund Balance	Interest to be Allocated		Interest to Post	
General Fund	001	\$	20,549,958.26	83.43%	\$	50,764.32	\$	42,353.03
Lebanon Athletics Facilities PI	003-9008	\$	2,428,478.24	9.86%	\$	50,764.32	\$	5,005.04
Construction Fund	004-9000	\$	45,611.12	0.19%	\$	50,764.32	\$	94.00
Food Service Fund	006	\$	718,887.21	2.92%	\$	50,764.32	\$	1,481.61
Classroom Facilities Maint. Fund	034-0000	\$	798,435.69	3.24%	\$	50,764.32	\$	1,645.56
St. Francis Fund	401-9024	\$	54,899.41	0.22%	\$	50,764.32	\$	113.15
LUMK Fund	401-9124	\$	4,652.02	0.02%	\$	50,764.32	\$	9.59
Lebanon Christian Fund	401-9224	\$	30,249.13	0.12%	\$	50,764.32	\$	62.34
		\$	24,631,171.08	100.00%			\$	50,764.32
Classroom Facilities LFI Share	004-9003	\$	-	0.00%	\$	19,752.12	\$	-
Classroom Facilities Fund State Share	010-9900	\$	-	0.00%	\$	19,752.12	\$	-
Classroom Facilities Fund Local Share	010-9901	\$	1,463,383.44	100.00%	\$	19,752.12	\$	19,752.12
		\$	1,463,383.44	100.00%			\$	19,752.12
Expendable Trust Accounts	007-9003	¢	1 515 42	0.88%	¢	811.78	¢	7.16
Administration Scholarship Dennis Jeffery Scholarship	007-9003	\$ \$	1,515.43 315.35	0.18%	\$ \$	811.78	\$ \$	1.49
Audrey Aileen Kite Scholarship	007-9000	э \$	139,497.54	81.24%	ֆ \$	811.78	ֆ \$	659.47
Jarod Bennett Scholarship	007-9007	э \$	590.64	0.34%	ֆ \$	811.78	Գ	2.79
Donald L. Palmer Scholarship	007-9009	\$	8,664.14	5.05%	\$	811.78	\$	40.96
Diversity/Achievement Scholarship	007-9013	\$	533.32	0.31%	\$	811.78	\$	2.52
Gloria Taylor Memorial Scholarship	007-9019	\$	12,663.85	7.37%	\$	811.78	\$	59.87
Dominos/Satchell Scholarship	007-9101	\$	7,700.12	4.48%	\$	811.78	\$	36.40
Molly McCool Scholarship	007-9101	ֆ \$	235.46	0.14%	\$	811.78	\$	1.12
wony weedon scholarship	007-9100	φ	235.40	0.1470	φ	011.70	φ	1.12
		\$	171,715.85	100.00%			\$	811.78
Non-Expendable Trust Accounts								
Louisa Wright Scholarship	008-0000	\$	15,707.31	12.07%	\$	610.77	\$	73.72
Michael Rourke Scholarship	008-9001	\$	3,593.00	2.76%	\$	610.77	\$	16.86
Peoples Friends of Academics	008-9002	\$	103,730.98	79.71%	\$	610.77	\$	486.86
Ron Lefeber Scholarship	008-9004	\$	7,100.56	5.46%	\$	610.77	\$	33.33
		\$	130,131.85	100.00%			\$	610.77
Bond Retirement Fund	002	\$	7,729,984.37				\$	664.44
PI Fund	003-9099	\$	2,580,165.24				\$	2,591.82
		\$	36,706,551.83				\$	3,256.26
					Gran	d Total Interest	\$	75.195.25

Grand Total Interest \$ 75,195.25